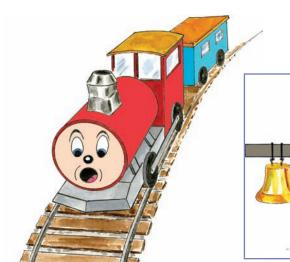

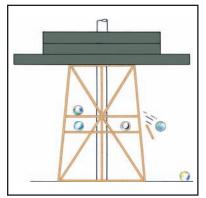


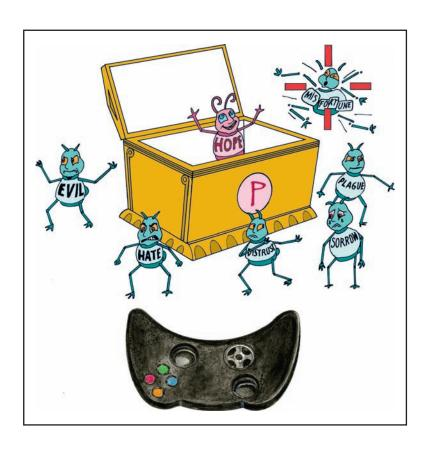
# Odyssey of the Mind Program Guide 2014-2015

















"The world is but a canvas to our imaginations." Henry David Thoreau




## Odyssey of the Mind® 2014-2015 Program Guide

by Dr. C. Samuel Micklus & Carole Micklus







This guide is intended for use by coaches and teams in the Odyssey of the Mind program. It contains the rules and regulations for competition, and it will help them understand the basics of the program.

This Guide is updated each year, so please read it carefully, especially the Program Rules.

Published by: Creative Competitions, Inc. 406 Ganttown Road Sewell, NJ 08080 www.odysseyofthemind.com

## **Table of Contents**

	Pag
NTRODUCTION	iv
CHAPTER I	
WELCOME TO THE ODYSSEY OF THE MIND	
Getting the Most Out of Your Odyssey of the Mind Experience	
COACHING AN ODYSSEY OF THE MIND TEAM	
Who Can Coach?	
Role of the Coach	
GETTING STARTED	
First, Generate Interest	
Second, Form a Team	8
Third, Meet the Parents	9
Fourth, Make a Schedule	10
Fifth, Train Your Team	
Training Your Team	11
Teaching Teamwork	
Teaching Creativity	11
HAPTER II	
ABOUT YOUR MEMBERSHIP	
School Memberships	16
Community Groups	16
Home-Schooled Students	17
Age Divisions	17
Team Member Participation	18
Membership Identification	18
Membership Withdrawals and Transfers	19
HAPTER III	
Odyssey of the Mind Problems	20
Long-Term Competitive Problems	20
Long-Term Scoring	22
Long-Term Style	22
Scoring Style	23
Defining Style Categories	23
Requesting Long-Term Problem Clarifications	24
The Primary Problem	25
SPONTANEOUS PROBLEMS	
Scoring Spontaneous	
Practicing Spontaneous	27

#### **CHAPTER IV**

GOING TO COMPETITION	29
On Competition Day	29
Checklist for Competing in Long-Term	29
Special Situations	30
Competition Scoring	31
Getting Long-Term Scores	31
Questions About Scoring	31
The Spontaneous Competition	32
Awards	34
Ranatra Fusca Creativity Award	34
OMER's Award	35
Odyssey of the Mind Creativity Award	35
Odyssey of the Mind Spirit Award	35
CHAPTER V	
Program Rules	36
Rules that Apply to All Problems	36
Penalty Categories	44
"Spirit of the Problem" Violation	44
Unsportsmanlike Conduct	44
Incorrect or Missing Membership Sign	44
Outside Assistance	45
Over Time Limit	46
Over Cost Limit	47
POTENTIAL REASONS FOR DISCIPLINE	50
Possible Disciplinary Action	50
CHAPTER VI	
GLOSSARY	52
Resources	54
Appendix	

- ◆ Style Form
- ◆ Cost Form
- ◆ Outside Assistance Form
- ♦ Verbal Spontaneous Problem: *Animal Assistance*
- ◆ Verbal/Hands-On Spontaneous Problem: *Comb Improv*
- ◆ Hands-On Spontaneous Problem: Wrap It Up

## Introduction

he mission of Creative Competitions, Inc. is to provide creative problem-solving opportunities for everyone and to foster original and divergent thinking. Through the Odyssey of the Mind program, we promote creativity by challenging teams to solve divergent problems, that is, those with more than one solution. By working in teams, participants learn teamwork, the appreciation and understanding of others, and that a group is a more powerful thinking force than an individual. They develop a sense of self-respect and respect for others through preparatory activities such as brainstorming and role-playing.

While the ultimate goal for most teams is to present their problem solutions in official competitions, this is not a requirement of participation. The purpose of the program is to provide students with an exciting learning experience that promises to be challenging and fun.

## **Chapter I**

## Welcome to the Odyssey of the Mind

Pelcome to the Odyssey of the Mind creative problem-solving program. Whether this is your first experience with OotM or if you're a seasoned coach, it's important that you read this guide thoroughly. This guide is updated annually so please pay close attention to all sections, especially the General Rules section since those rules pertain to every team.

#### What is Odyssey of the Mind?

Odyssey of the Mind is a creative problem-solving competition for students of all ages. Teams of students select a problem, create a solution, then present their solution in a competition against other teams in the same problem and division. There are many nuances of the program that are explained further in this guide, but here are some of the basics of participation:

- Students work in teams of up to seven members under the guidance of an adult coach.
- Teams spend weeks or months, at their own pace, creating solutions to long-term problems.

  This includes Style enhancements described later in this guide.
- Team members come up with all the ideas for their solution and do all the work themselves. Coaches may help teach skills and educate the team on ways of approaching the problem and of evaluating their solution.
- Teams work within the cost limit stated in the problem.
- **6** Teams have 8 minutes to present their long-term problem solution in competition.
- **6** Teams are scored for meeting the requirements of the problem and for creativity in categories specific to each problem.
- At the competition teams are presented a spontaneous problem to solve on site.
- **8** A team's standing in competition is determined by its combined Long-Term score, Style score, and Spontaneous score.
- **9** To solve a problem, teams must follow the general rules in this guide, limitations in the problem, and clarifications issued during the year.
- The rules in this guide pertain to all the problems; any conflicting problem limitations supersede these rules, and clarifications issued throughout this program year supersede the rules and the problem limitations.

#### **Getting the Most Out of Your Odyssey of the Mind Experience**

The Odyssey of the Mind program is based on the premise that creativity can be taught. Can you think of anyone who fits any of these descriptions . . . the talented student that is "naturally" creative; the student whose talents require nurturing; the student who does not think of herself as creative, but feels she is "different" than her peers; or the student with untapped potential but no outlet for it to thrive? Odyssey of the Mind provides that outlet in an environment where almost every type of student will thrive.

You, as the coach, can provide the experiences for your team to reap the full benefits of participation in OotM. You will find many exercises in the following chapters that will help you to teach critical-thinking and creative problem-solving skills, but the program can provide much more than teaching students how to think: it augments the lessons taught in the classroom and allows students to apply what they've learned to different situations. In this time of budgetary cutbacks in the arts and other important areas, students can continue to learn art, music, creative writing, acting, and just about whatever else they're interested in through incorporating those subjects into their long-term problem solution.

It's important that coaches recognize the wealth of opportunity that comes with coaching a team. Your time spent with the students will make a difference in their lives. The team will learn more from their time in OotM than they imagined – and they'll remember the good times they had in the process. And you, the coach, are the one to make that happen.

Good luck, and congratulations on becoming a coach.





Coaches are the driving force behind the team. While the members do all the work themselves, coaches are there to offer encouragement and to keep them on schedule. And when the students do well, the coaches feel just as proud for their accomplishments.

## **Coaching an Odyssey of the Mind Team**

In OotM the coach plays a limited, but important, role. Each Odyssey of the Mind team must have at least one adult, 18 years of age or older, registered as its head coach. Having an assistant coach will lessen the demands assumed by one person. OotM does not assign coaches. The coach of a team is determined by the membership organization.

#### Who Can Coach?

Coaches come from all professions and from all walks of life. Although teams must have the support of the member school or organization, coaches do not have to be teachers. Frequently, a child's involvement in the program will generate the interest of the parents. Oftentimes, parents will start the Odyssey of the Mind program in their child's school and assume a coaching role as a way to get involved in their child's education.

#### Role of the Coach

Coaches must remember that Odyssey of the Mind is a "hands-on" activity for students and "hands-off" for adults. It's important that teams create their solutions without the help of others. There is value in letting teams succeed and fail on their own merits, especially when achievement is rated on effort, as much as on results. You, the coach, will offer guidance and encouragement, and teach team members how to explore possibilities, listen to others, learn from failures, and evaluate solutions effectively. However, you are not to give the team ideas or solve the problem for it. You will be amazed at what students can do on their own and, in the end, you'll be proud they did it themselves. And the students will amaze themselves and build self-esteem from knowing they did it on their own.

As the coach you will provide supervision and handle logistics such as scheduling meetings, making sure paperwork is done properly, getting the team to competition, teaching them how to solve differences, and so on. You may be responsible for recruiting and selecting team members. You'll want to make sure the team understands the limitations of its long-term problem and oversee brainstorming and spontaneous practice sessions. When team members get an idea, you can make sure they obtain the skills required to carry out that idea. You'll provide moral support. And . . . if something goes wrong, the team might need to rely on your guidance to *help them* make things right without actually fixing the problem for them. Be sure to read and re-read the problem and clarifications. Make sure the team reads them as well and recognizes what is being scored.

## **Getting Started**

ometimes, students will organize a team and then find an adult to coach. However, if you're a coach who is trying to put together a team, there are several ways to do this.

#### First, Generate Interest

Make sure you are familiar with the current year's long-term problems so you can present the ideas to the students. Duplicate and hand out the synopses found in the membership packet or at www.odysseyofthemind.com.

Ask teachers, school administrators, and/or parent groups to help identify students who are creative thinkers, who might enjoy being on a team, or who might benefit from a hands-on approach to learning. You may also choose to present an Odyssey of the Mind awareness session to the entire student body in an assembly and ask those interested to sign up to participate.

Another way to stimulate interest in the program is to ask teachers to conduct classroom lessons using Odyssey of the Mind materials. This will introduce a large number of students to the creative problem-solving process and bring new methods of learning into the classroom. Curriculum Activities found online are ideal for this and can be downloaded by anyone from www.odysseyofthemind.com.

#### Second, Form a Team

Ultimately, each membership is controlled by the school's or organization's administration, but the coach is responsible for selecting the best students for the team under the guidelines set by the administration. It's important to recognize that all students can benefit from participation in Odyssey of the Mind, and that performance in the classroom does not directly correlate with success in the program.

Many students have highly developed creative problem-solving abilities but do not have the opportunity to apply them in the classroom. Participation in Odyssey of the Mind removes the apprehension and self-consciousness that may inhibit students from becoming more involved in the classroom. Students who are not high achievers often discover, through solving Odyssey of the Mind problems, that the knowledge attained in school can be applied to many real-life situations, and they become more involved in the classroom as a result.

It's a good idea to involve students with different skills and abilities, so the team has a wide talent base to draw upon. This helps to build teamwork, because the members will learn to recognize and appreciate the abilities of others.

Whether you're trying to generate interest in the program or choosing from a well of eager students, here are a few suggestions on making that final decision of who should be on your team:

- Recruit as many students as possible, and allow them to form their own teams. When
  tournament time comes around, have teams compete against each other to determine who
  will represent the school. Of course, you can always purchase additional memberships and
  send all your teams to your tournament.
- Hold a creativity "play-off," where candidates are presented with problems that require creative thinking. Those who enjoy the activity will enjoy being on a team.
- "Compose" each team with a selection of students with varying skills for example, an artist, musician, computer expert, writer depending on the nature of the problem.

#### Third, Meet the Parents

It's always a good idea to hold an initial meeting of team members and their parents. Most likely, the parents will support their child's involvement in the program and will want to help. It is very important, however, that you let them know their limitations. Make clear the rules for outside assistance. Stress that their children will reap the full benefits of creative problem solving if they create their solution themselves.

Parents need to understand what will be expected of them regarding money, time, transportation, and so on. Find out what days and times are convenient from a family perspective and develop a practice schedule accordingly. Make sure you inform the parents of the competition dates well ahead of time so they don't schedule activities that conflict with those dates.

Getting to know the parents is a way to learn about the resources, skills and facilities that they have to offer. Parents may be willing to teach skills that team members need to execute their solution — carpentry, sewing, dancing, etc. Parents can also supply general information on subjects such as engineering and scientific principles, and they are a good resource to serve as judges, scorekeepers, or tournament assistants.

You might want to have parents solve a hands-on spontaneous problem during the meeting to "break the ice" with each other and to demonstrate what their kids will be doing.

#### Fourth, Make a Schedule

After you've met with the parents and discussed time constraints and what they're willing to contribute, set a schedule of team meetings that you'll stick to as best as you can until the competition date approaches. You might want to meet one day during the week and on Saturday mornings for a couple of hours. As competition season draws near, you'll probably want to increase the frequency of your practice sessions. Try not to have your meetings conflict with any of the team members' curricular activities.

If you can meet as a team only once a week, make this a planning session where all team members give input into the solution, then assign different tasks to specific team members that they can work on at home. Make sure each team member has equal responsibilities. For example, one could write one scene of a skit and another team member could write another. One could make a costume, another could build a prop, and still another could create music.

#### Fifth, Train Your Team

Once you get the logistical matters in place, it's time to start training your team on what the program is all about. Because students work in teams, they'll need to learn how to work cooperatively. They will solve problems using their creativity, so teach them how to think more creatively. The following section gives an overview of team-building and creative-thinking techniques that you should employ in your team meetings and practice sessions.



Problem 3 judges discuss a team's performance at World Finals.

## **Training Your Team**

n important benefit of Odyssey of the Mind is that students learn to work with others. Oftentimes, to encourage creativity, talented individuals are given free reign to "do their own thing." They may be accustomed to having their own ideas recognized, but now they have the ideas of their team members to consider as well. It is natural for new teams to take time developing into a cohesive group. You may have to help that process along. Ultimately, you'll find that team members will form life-long friendships and develop a deep respect for one another's talents.

#### **Teaching Teamwork**

It is the coach's responsibility to provide stability and to ensure that each team member has equal input to the problem solution. Everyone's opinion counts, so avoid allowing one or two team members to "overpower" a meeting. If this happens, you may have to be the one to draw out the ideas of the quieter students in the group. You may find that team members will not agree on one solution and will work against each other at first. You may have to be the one to initiate the process of reaching a consensus. In time, the lessons you provide will become natural behavior. Here are suggestions to help ensure fairness and equal input for all team members:

- Rotate team captains and have them take turns conducting the meetings.
- Have members come to an agreement on issues that are impeding progress. They should do this by listing the pros and cons of the issue so they see both sides of the argument. If a consensus cannot be reached, have the members vote by secret ballot.
- Schedule meetings where all team members work on only one aspect of the solution. This way, all team members will contribute to many aspects of the solution to some degree.
- Form committees with each team member in charge of one group responsible for a teamdetermined contribution (e.g., artwork, costumes). This will help develop leadership skills.

#### **Teaching Creativity**

Coaches must prepare teams for three phases of competition: Long-Term, Style, and Spontaneous. (More about these later.) Many teams will work on their own to develop their long-term problem solution but may need guidance in building creative-thinking skills or practicing solving spontaneous problems.

To prepare team members for the mental rigors of competition, training should include exercises based on basic creativity principles. The coach can help improve a team's divergent thinking ability through brainstorming sessions and exercises that involve the restatement of a problem, functional fixedness, removing mind-sets, and role-playing. These will help build self-confidence and divergent thinking ability.

In addition to these types of exercises, the coach should teach discipline, and management and organizational skills to the team members. Oftentimes, generating ideas to solve a problem is easy, but selecting and executing a solution is much more difficult. Following are exercises to help build creative-thinking skills.

#### **Brainstorming**

Many people, when trying to solve a problem, will develop a mental block. This may be a result of "thinking too hard." Then, later, without conscious effort, a solution will come to mind. One way to overcome a mental block in the problem-solving process is to hold a brainstorming session.

The purpose of brainstorming is to generate as many ideas as possible. The more ideas a team has to choose from, the greater the chances are of finding one that is successful. Ideas are generated rapidly, which prevents individuals from dwelling on why an idea might not work. Evaluation of the ideas comes at a later stage of solution development. Coaches should teach students how to hold brainstorming sessions, and they may serve as moderators of the sessions. Following are some guidelines to follow for brainstorming:

- (1) **Allow no criticism.** Some people become self-conscious when they feel they may be criticized, which inhibits them from offering ideas. For this reason, it is important to not judge ideas at this time. Present examples of "wild ideas" that were successful such as walking on the moon.
- (2) **Encourage outrageous ideas.** This often results in team members going beyond the normal thought process.
- (3) **Encourage piggybacking of other ideas.** One idea often stimulates a better one.
- (4) **Evaluate the ideas** at the end of the session or after a day or two. Eliminate those that are not feasible.

Teach teams the difference between critiquing — offering constructive criticism — and criticizing, which tends to be negative. Stress that team members are to critique each other's ideas in

a positive manner. Rather than simply saying they don't like an idea, ask them to state why and offer ways to improve on the idea. Most important, let the team know that while brainstorming is meant to be productive, it should be fun, too. Remind them that decisions made at this time are not always final; ideation is an ongoing process.

Besides having the coach as moderator, each brainstorming group should select a leader to direct the discussion. If a leveling off of ideas occurs, the team leader for that session should encourage new ideas by asking "what if" type questions such as,

- "By altering the materials how could we . . .?"
- "What might happen if we changed its shape?"
- "How could we adapt it to make it move faster?"
- "How can we make it smaller, lighter, etc.?"

Have one team member serve as secretary of the session and record all ideas and useful comments. Team members should take turns in these roles.

#### Restatement of the problem

How a problem is stated often influences how a problem is solved. Essentially, there are two types of problems: analytic and divergent. An analytic problem is convergent in nature; that is, it has a single correct answer. Divergent problems allow for many possible solutions.

Many problems can be stated in a way to either encourage or discourage creative responses. A common trait among creative individuals is their ability to redefine a problem without changing its objective. For example, consider the problem, "Design a new toothbrush." To most people an obvious solution would be an adaptation of a utensil with a handle and fibers at one end. If you restate the problem to "find a better way to clean teeth," the more creative individuals would go beyond the preconceived idea of the typical toothbrush. A brainstorming session could help in coming up with many different solutions. Coaches should train team members to redefine the problems presented to them, and stimulate and nurture this thinking approach.

Be careful, however, when restating problems and make sure the objective is not changed or reinterpreted. For example, if you ask a team to "Design a baseball glove," an image, concept or solution that will most often come to mind is a typical fielder's glove, catcher's mitt, or two- or three-fingered glove with a large web. The problem could be restated as, "Think of different ways

to catch a baseball," which encourages creativity and allows for an array of usable solutions. However, stating the problem as, "Design a new glove," will result in solutions that do not serve the intended purpose of catching a baseball.

#### **Functional fixedness**

Functional fixedness is a mind-set, or the tendency to perceive an object as being able to carry out only the function for which it was designed. The tendency to apply only one function to an object limits the number of possible resources an individual can use when faced with certain tasks. Although not designed for these functions, a toothbrush can be used to clean golf clubs, a coin can be a screwdriver, an old sock can be a rag, or a rubber band can be used as a hair band. Similar to redefining a problem, redefining an item's function allows individuals to go beyond preconceived notions.

#### Role-playing

Having students assume different roles or the personae of other characters allows them to go "outside of themselves." It helps to get them to look at things from different points of view and opens their minds to possibilities other than what they are used to. Having team members act out fictional experiences in a make-believe setting will help them to think more imaginatively. It will also help hone their acting skills and get them to feel more comfortable performing in front of others.

You can set the parameters for what the students will do in their assumed roles, or you can encourage them to improvise. Provide feedback on how they could improve their performance to be more convincing, humorous, dramatic, and so on.

#### Channeling creativity

It's not enough to be creative for creativity's sake. Creative processes should be productive, too. One way to "channel" a team member's creativity is to pose limitations to the problem. This will stimulate ideas while focusing on the task at hand.

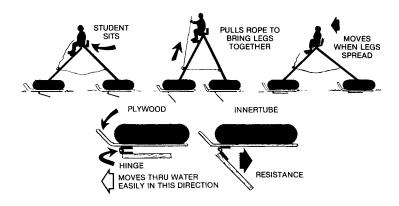
Asking someone to invent "something" is too broad, and may cause an individual to feel overwhelmed. On the other hand, asking someone to design a red ride-on toy fire truck is too restrictive. Taking a middle ground and asking someone to design a pull-toy leaves a great deal of latitude for creative thinking. Including limitations for cost, size and safety will offer further direction and help to keep the ideas practical.

#### Putting it all together

Consider the problem, "Design a boat." This statement inhibits creativity because of preconceived ideas of the characteristics of a common boat. To encourage creativity, you could restate the problem as, "Build a device to transport one person across a pond." To further encourage creativity, impose certain limitations.

This problem and the following limitations were presented to students at Rowan University in New Jersey in the 1970's. Below is the solution developed by one group of students. The solution was not successful in that it did not get the individuals across the pond without getting wet, but it certainly was creative. In fact, it was the inspiration for the Odyssey of the Mind Ranatra Fusca Creativity Award. *Ranatra Fusca* is the Latin term for "water strider" and, in Odyssey of the Mind, is synonymous with exceptional creativity.

- (1) No gasoline engines may be used.
- (2) The value of materials used may not exceed \$5.
- (3) The project must be completed within three weeks.
- (4) The device must keep the individual safe and dry.
- (5) The device must navigate over a given course.





## **Chapter II**

## **About Your Membership**

We welcome all students to participate in Odyssey of the Mind. However, to enter official Odyssey of the Mind competitions, teams must be covered under a current membership and abide by certain rules and requirements. One membership allows multiple teams of up to seven members each to enter competition, according to the eligibility of the individual school or organization.

#### **School Memberships**

Most teams fall under the individual school membership category. A school membership may enter one team per problem per division into competition. The grade of the team members determines the division in which a team is eligible to compete. For example, consider a school of grades K-6. Generally this would be made up of Division I and II students. This membership could enter a total of ten teams in competition — five in Division I and five in Division II.

If the school wants to enter more teams in the same problem and division it may purchase an additional membership at a reduced rate. All teams that fall under the second membership would be considered "Team B." If a third membership is purchased, those teams would be considered "Team C," and so on. If purchasing additional memberships is not feasible, a school district may hold an intramural competition to determine which teams will go to official competitions.

In most circumstances, all team members come from the same school. However, multi-school teams — those made up of students from different schools — are permitted as long as all the schools have a current membership. If the schools contain the same division, multi-school teams may choose which school name they wish to use for registering; otherwise, teams must compete under the school name that houses the division that they are competing in. Multi-school teams may only compete at one regional tournament, even if multiple schools may be located in more than one region. Furthermore, each team is allowed one student that attends a different school without a membership, but who resides in the same general area. However, the team members must agree and must have permission from principals from both schools involved. If a team member transfers to another school he/she may continue on the team until the end of the competition year, provided both school administrations approve.

#### **Community Groups**

Established community groups such as Scouts, church groups, libraries, etc. may purchase a membership under the group's name and enter one team per problem per division in competition. If a group wishes to enter more teams, it may purchase additional memberships. A community group may not be organized for the purpose of competing in Odyssey of the Mind. The group

must have an established mission other than participating in Odyssey of the Mind. If the community group contributes money to a school to sponsor a team or to enable students to participate, the membership would be in the school's name.

#### **Home-Schooled Students**

Home-schooled students can purchase memberships under a home school name. A home school membership may enter one team per problem into competition (maximum five teams). Each of these teams must include a minimum of four home-schooled students. Each team may also include up to three students from **one** other school. That school would not have to purchase an additional membership. If non-home-schooled students come from more than one school, the additional schools are required to purchase a membership.

If school administrators permit it, home-schooled students may compete on a school team sponsored by the public school that they would normally attend if they were not home schooled.

#### **Age Divisions**

Teams are formed by division and compete against teams in the same division and problem. Grade level determines the division for teams in the U.S. and in countries with an educational structure that corresponds to the U.S. Except for Division IV, teams from countries with a different grade system ("Other International") and U.S. students who are not assigned a grade will have their division determined by the ages of the team members. In competition, each school membership and community group may enter one team per problem for each division it covers. Homeschooled members may enter one team per problem.

The team must compete in the lowest division for which it qualifies. For example, if a team qualifies for Division II it cannot compete in Division III. The team member in the highest grade (U.S.) or the oldest (Other International) determines the team's division as follows:

**Division I** – Grades K-5 (U.S.): Less than 12 years of age on May 1, 2015 (Other International). **Division II** – Grades 6-8 (U.S.): Less than 15 years of age on May 1, 2015 (Other International). **Division III** – Grades 9-12 (U.S.): Oldest team member does not qualify for Divisions I or II and is attending regular school—not a college or university or anything similar (Other International). **Division IV** – Collegiate for ALL TEAMS. All team members must have a high school diploma or its equivalent and be enrolled in at least one course at a two- or four-year college or university. High school students taking accredited courses do not qualify for Division IV. Team members do not have to attend the same college.

There is a division finder at www.odysseyofthemind.com/division\_calculator.php to use to determine the division of "Other International" teams for Divisions I, II and III. No special exceptions will be granted to allow a team to change its division.

\*NOTE: In general, the USA standard is that children begin school in kindergarten at 5 years old. There are 12 subsequent grades (1-12) before graduating from high school. Students are usually 18 years old when they graduate from high school. Ages can differ based on individual school retention and promotion policies.

#### **Team Member Participation**

Up to seven members may participate on any Odyssey of the Mind team from Primary through Division IV. There is no minimum number of team members required but we recommend each team has at least five, preferably six or seven. In competition, seven team members may participate in the presentation of the long-term solution, but **only five team members may compete in spontaneous.** If there are less than five team members the team's spontaneous score **might be adversely affected.** Be prepared to go to competition with one or two team members missing in case of illness or other unexpected absence. Team members should practice sharing roles and covering for each other and all should be prepared for every type of spontaneous problem.

Team members may not be removed from the roster for any reason even if a team member decides to no longer participate. Once a team member has contributed to the problem solution, in any way and to any degree, they are part of that team even if they don't participate at a competition. A team with less than seven members on its roster may add to the roster, at any time and without penalty, until it reaches a full complement of seven. (Subject to limitations on page 30.)

If there are seven members on the roster and the team needs to add to its roster for any reason, it must indicate it has more than seven on the team on its Outside Assistance Form and will receive a penalty. The judges at the competition will consider the circumstances when determining a penalty that is proportionate to the violation. For instance, a team with a late addition due to illness would have the contributions of the new team member considered, whereas a team that had a member drop in the early stages will have that person's contributions considered. The level of penalty will vary but will be less severe than if the team does not indicate this on its form.

#### **Membership Identification**

CCI sends each member an email confirmation that indicates its membership number. This membership number is how the team is recognized during tournaments. Log in to the Member's Area with it to see and print your membership status. Teams must show it when registering for official competition. The printout shows the membership number and name of the school or group that the team represents. Although CCI sometimes abbreviates a member's name, it still is

recognizable as its full name. For example, Walden High School may be abbreviated to read Walden HS or Walden High Sch, but never WHS. (See "Incorrect or Missing Membership Sign" under Penalty Categories in this guide for more information.)

When a school/organization purchases additional memberships, CCI issues each new membership its own membership number. The new memberships will be under the same name but their identification will say "Team B," "Team C," and so on. You will be able to print this new number in the Member Area with the "Team A" to distinguish it from the subsequent memberships. For example, Walden HS would then become Walden HS Team A. This becomes the official membership identification for that team.

If your team's name is incorrect in your record online, you must notify CCI and provide the corrected information, and CCI will update it. Name corrections will not be made once a team enters competition.

Since each team usually registers separately at tournaments, and they may arrive at different times, each team within the membership should print a copy of its membership identification from the Member Area and use it to register for tournaments.

All memberships must be paid in full in order to compete in regional or state tournaments. A purchase order is not considered payment. If, after 30 days, your status remains unpaid, please check with the business office of your membership organization to be sure payment was sent.

#### **Membership Withdrawals and Transfers**

If, for some reason, a member or organization chooses to cancel an OotM membership, to be eligible for a refund it must return all materials in their original condition to CCI within 30 days of receipt and include a written notice of withdrawal. There is a \$35 charge for each cancelled membership.

In some cases a membership may be transferred to another school/organization. An application must be made in writing and received by CCI at least 30 days before the member's first official competition.

## **Chapter III**

## **Odyssey of the Mind Problems**

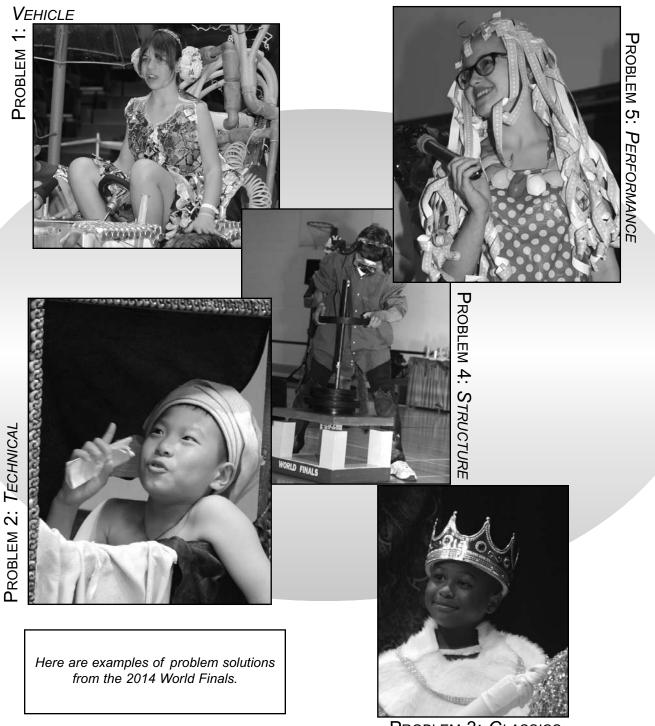
reative problem solving is the basis for all Odyssey of the Mind problems. In competition, teams are scored in three areas: the **long-term problem** solution, the **Style** component of the long-term problem solution, and how well they solve the **spontaneous problem** given on the day of competition.

#### **Long-Term Competitive Problems**

Each membership packet includes five competitive long-term problems, whose subject matter varies from the technical to the artistic to the classical. Teams choose the problem they wish to solve and create a solution to present in competition against other teams in the same grade range. Long-term problems require teams to begin preparing their solutions weeks or months before competition. Each problem includes one or more objectives, a set of limitations and requirements, and specific scoring categories. The problems offered are different each year, and the requirements and limitations change, but the types of problems are as follows:

- Problem 1: Vehicle Teams design, build and operate one or more vehicles. Sometimes
  they're small, other times they're big enough to ride on and transport other items.
  Generally the vehicles are scored on their propulsion system, and for traveling and
  completing different tasks.
- **Problem 2:** *Technical/Performance* Teams are scored for performance elements as well as for some type of technical achievement. Usually, this problem requires the team to create one or more devices that perform certain functions or tasks.
- Problem 3: Classics This is a performance problem based on something "classical." It
  could involve mythology, art, music, archaeology, or anything else that is classical in
  nature.
- **Problem 4:** *Structure* Teams design and build a structure out of only balsa wood and glue. They test the structure by adding Olympic-size weights until it breaks. Each year there is an element of the problem that sets it apart from other years, for example, having the structure endure the impact of a ball propelled down a ramp.

• **Problem 5:** *Performance* – This is strictly a performance problem, where scoring is based mostly on the performance and elements within the performance. It sometimes requires a specific character, sometimes humor, sometimes an original story, but it's always fun!



PROBLEM 3: CLASSICS

#### **Long-Term Scoring**

The team earning the highest score for each long-term problem and division in a competition is awarded 200 points unless the problem states otherwise. Every other team receives a percentage of 200 based on its raw score in relation to the highest raw score. Any penalty points are deducted after scores are calculated. No team will receive a score below zero for its long-term score. There are two types of scoring categories for the long-term problems:

- (1) Subjective scoring categories are generally based on creativity, quality, effectiveness, humor, and other areas that are qualitative and an opinion of the judge. These are scored on a sliding scale, such as 1 to 15 points. An example of a subjective scoring category is, "Creativity of the vehicle's appearance," and each problem judge would rate it somewhere within the stated point range, depending on how creative they feel the look of the vehicle to be.
- (2) Objective scoring categories are based on whether or not the team completes certain requirements of the problem. These scores are absolute, such as 0 or 5 points. An example of objective scoring is, "The vehicle crosses the Finish Line." The team would receive zero score for not crossing the line and 5 points for crossing the line.

Each problem lists its own set of scoring categories. Generally, if a team does not complete one of the scoring categories, it receives a zero score for that category. Other scoring categories that depend on the first to occur will still be scored. For example, a problem requires a scene set in a specific time period that includes a poem. If the time period for the scene is wrong the scene gets zero score for that category, but the poem is still eligible for full score. Also, if a problem has required scoring elements, such as an original poem, the team can include several original poems in its performance but must designate one to be scored, and only that poem will be scored. Elements in the solution that do not fall within a scoring category will not receive score unless the team lists it as a Style free choice.

#### **Long-Term Style**

Style is an added element that enhances the presentation of the solution. The Style portion of the competition gives teams an opportunity to further showcase their talents and creative skills and to elaborate on their long-term problem solution. Each problem has its own required Style elements, as well as Free Choice Style categories that are determined by the team. These provide incentive for creativity in different areas because teams can choose the elements they want scored. Style score is in addition to the long-term problem score.

#### **Scoring Style**

Each long-term problem lists five Style categories. Categories one through four are either specific scoring elements or "Free choice of team." The fifth category is always "Overall effect of the four Style elements in the performance." All Style categories are scored subjectively, and each is worth 1 to 10 points, for a maximum of 50 points. The team awarded the most Style points receives a score of 50; every other team receives a percentage of 50 based on its raw score.

To receive score for Style, the team must complete a Style Form (see Appendix) and present four copies to the Staging Area Judge. The team must list the first four areas to be scored and explain how they relate to the long-term problem solution and how they contribute to the overall effect of the performance. Teams must be very specific when explaining their Style categories.

In technical problems, a team may present its Style elements even if the technical components of its solution are not successful. A skit or performance is not necessary to receive score for Style.

#### **Defining Style Categories**

(1) Mandatory Style categories: Usually each problem will include one or two mandatory Style categories. These are categories that are scored in every team's solution for that problem. However, a different element, or a different aspect of that element, may be scored from team to team. For example, if a specific Style category is "Costume of one team member," it's up to the team to decide which costume and which aspects of that costume are to be scored. One team may want a clown's costume scored and another may want a cowboy costume to be scored. And, the first team may choose to have the overall appearance of the clown's costume scored, while the other team may want only one aspect of the cowboy's costume scored, for example, a hat.

If a team wants a specific element of a costume scored, it must state on its Style Form *exactly* what that element is and identify the team member wearing the costume. Getting back to the cowboy costume, this team might list on its form "Appearance of the cowboy's hat," or, it could choose other aspects and list them, for example, "Construction method of cowboy's costume," or "Materials used for cowboy's costume." In any case, the team would provide enough information on the form so judges know precisely which part of the cowboy's costume is to be scored. If the team lists "The cowboy's costume," the judges will consider everything about the costume.

(2) Free choice of team: For these categories, teams cannot select anything that is already being scored; however, they can list a different aspect of something already being scored. For example, a vehicle scored for how well it functions may be selected to be scored for its appearance and a mandatory character scored for its performance may be scored for something else.

Free choice categories should be what the team feels to be the most creative aspects of its problem solution. The team must be careful to list on its Style Form exactly what it wants scored. Following are some ways to list categories, using a clown as an example:

- If the team would like the clown's overall appearance to be scored costume, makeup, hairstyle, etc. it should state "Appearance of the clown."
- If a team would like a specific aspect of the clown scored, it might list on its Style Form, "Appearance of the clown's costume," or "Appearance of the clown's makeup."
- If the team used items in a unique way to make the clown's costume and would like this scored, it should state "Materials and technique used to make the clown's costume."
- If the team states "The clown," the judges will consider all aspects of the clown, including its performance, which could result in a lower score than having specific elements scored.

Some common "Free choice of team" categories include special effects, artwork, costumes, music, dance, poems, or the integration of a specific dramatic or humorous element. Anything may be selected by the team for free choice Style categories including drawings, a model of the solution, the unveiling of a model of the solution, costumes, or other special enhancements of the solution itself. Teams can choose to be judged on the creativity of a specific element in the problem, even though they are judged for overall creativity of the performance. For example, if a team reads a poem during its performance, and it is not specifically scored for creativity, it may select creativity of the poem as a free choice style category.

(3) Overall effect of the four Style elements in the performance: For this category, the team is scored on how well all of the Style elements come together to enhance the presentation of the long-term solution.

#### **Requesting Long-Term Problem Clarifications**

Long-term problems are written to provide just enough guidance to solve the problem without limiting creativity. If a team questions the interpretation of a limitation, or is not sure if an aspect of its solution is allowed or meets the problem's requirements, it may request a clarification. Anyone requesting a clarification must cite the rule in question. Abuse of the clarification system may result in an Unsportsmanlike Conduct penalty. Read and re-read the problem and this Program Guide completely before submitting a clarification request. If the information is clearly

presented in the problem or Program Guide you will be instructed to read them again. There are three categories of problem clarifications:

- (1) General clarifications amend or further explain a problem's limitations without revealing information about a team's solution. All general clarifications are posted on www.odysseyofthemind.com/clarifications. When teams question a problem limitation, before requesting a clarification, they should first check online to see if their concern has already been addressed. Clarifications take precedence over limitations listed in the problem and the rules in this guide, so it's important that teams keep current on all general clarifications issued throughout the year.
- (2) Team-specific clarifications pertain to a particular team's solution. These are confidential and are not published, since teams must describe details of their solution to receive an accurate reply. In some cases, the answer to a team-specific clarification may be distributed to judges; however, they are never made available to other teams unless the answer is "no" and other teams will benefit by knowing that specific action is not allowed. If a team receives a clarification allowing an element but the performance does not match what was approved, the judges will disregard the clarification. Be sure the request is specific to a part of the solution.

Teams can request a clarification via e-mail: visit www.odysseyofthemind.com/clarifications/ and follow the directions for submitting a question. You can view all general clarifications at this site as well. All clarifications are answered by CCI within seven days of receipt. Copies of all clarifications are sent to the International Problem Captain for the long-term problem in question and the Association Director for the association from which the question came.

(3) Judges clarifications are limited to Odyssey of the Mind association representatives and may be submitted at any time.

If a team receives a clarification, it is important that it presents the printout of the e-mail to judges at competition to avoid scoring discrepancies. Only clarifications issued by CCI are official. No one else is authorized to issue problem clarifications. Do not submit questions about a specific competition site, for example, floor type, scheduling, and so on. You must contact your Tournament Director for this information.

**February 15** is the cutoff for submitting team clarifications. Since the problems are new every year and teams are using their creativity, events at the first level of competition may require clarification. This is to ensure all teams are working within the same general parameters. Therefore, even though clarifications that are emailed after **February 15** of the program year will not be answered, new clarifications might be posted beyond that date. **Please check for new clarifications before each level of competition.** 

#### **The Primary Problem**

Each program member receives a non-competitive primary problem, whose intent is to introduce

younger children to the creative problem-solving process. To prepare students for Odyssey of the Mind competitions, the format of the primary problem is very similar to that of the competitive long-term problems — complete with examples of scoring and Style categories. Although there is no competition at the primary level, teams may be invited to display their solutions at an official tournament. This is a decision of the individual Tournament Director.

## **Spontaneous Problems**

In competition, every team solves a spontaneous problem. This part of the competition is called "Spontaneous" because teams don't know what they'll have to do until they enter the competition room. Solving spontaneous problems teaches students to "think on their feet."

Spontaneous problems are "top secret." Teams participating in the same long-term problem and division will solve the same spontaneous problem, so, to ensure fairness, it is critical that no one discusses the problem outside of the room until *all* teams have competed. Even then, you may only discuss it within your group until OotM competitions throughout the world are complete. Letting other teams know the problem they may receive could give them an advantage in a tournament. Anyone who reveals a spontaneous problem to others is subject to disqualification and/or disciplinary action taken against the entire team.

The nature of the spontaneous problems varies, with each having its own set of specific rules that are read to the team in the competition room. Teams will have to solve only one type of spontaneous problem in a competition. Teams that compete in a technical long-term problem may have to solve a verbal spontaneous problem and vice versa.

To prepare, teams should practice for the three common types of spontaneous problems as listed below. However, they should also be prepared for the unexpected. (See Appendix for sample spontaneous problems.)

- **Verbal** spontaneous problems require verbal responses. They may incorporate improvisation or dramatization. Teams are scored for common and creative responses.
- **Hands-on** spontaneous problems require teams to physically create a tangible solution. Each hands-on problem has its own specific scoring categories.
- **Verbal/hands-on** spontaneous problems require teams to create a tangible solution *and* include some type of verbal component, for example, creating a story about the solution. Teams are scored for both the tangible solution and the verbal presentation.

Although all seven team members may enter the room, only five team members may participate in the spontaneous portion of the competition. If there are less than five team members the team might be at a disadvantage in the spontaneous portion of the competition. Every team should assess the skills of its

members and come to an agreement beforehand about who will compete and who will sit out. This might vary according to the type of problem presented to the team. Members with strong verbal skills might be best at competing in verbal spontaneous; those with technical skills might be better at hands-on.

#### **Scoring Spontaneous**

In competition, the spontaneous problem is worth up to **100 points**. The team with the highest raw score in each problem receives 100; every other team receives a percentage of 100 based on its raw score. Spontaneous scores are the decision of the judges in the room.

In **verbal** spontaneous problems, creative responses are scored higher than common responses. However, if a creative response is slightly modified by another team member, it will be scored as common. For example:

- The judge reads the problem to the team: "Name different kinds of trees."
- Responses include "Family tree" then "My family tree."
- The judge will give "My family tree" the lowest possible score because it is so similar to "Family tree." All other responses involving family trees are scored as common.

Similarly, if the response is inappropriate to the problem the judge will score it as common. The only time a team will be interrupted or asked to repeat something during response time is if a judge cannot hear a response.

In **hands-on**, team members are scored for solving the problem and, oftentimes, for how well they work together and the creativity of their solution.

**Verbal/hands-on** problems usually require some type of verbal responses, combined with an application or technical component.

#### **Practicing Spontaneous**

Coaches should dedicate part of every team meeting to practicing the different types of spontaneous problems. There is an example of each type of spontaneous problem in the Appendix to this guide, and books containing practice problems are available from CCI. Following are tips to practicing spontaneous:

- Teach team members to listen. They should not "think ahead" and presume what the problem requires; they should listen carefully until the judge finishes reading the entire problem.
- Brainstorm verbal responses. Ask the students what made them respond the way they did, then develop that skill further.
- Improvise non-traditional uses for various items.

- Familiarize team members with various materials and their uses.
- Practice building structures out of common materials such as toothpicks, paper cups, and just about anything else you can think of.

### SOMETHING TO THINK ABOUT!

Creative Responses = 5 points

Common Responses = 1 point

#### Name uses for duct tape.

Name things that hurt and what it is that they hurt.

FILL IN THE BLANKS: It'S BETTER TO HAVE \_\_\_\_\_ THAN \_\_\_\_\_.

Give a statement that includes "fire" and "water."

Make a shape from a piece of string and say what it could be.

Name uses for a plastic drink stirrer.

Draw on a paper and tell a story about what you drew.

Tie a rope into a loop and improvise with it.

Problems from Creative Interaction by Dr. C. Samuel Micklus & Samuel W. Micklus.

## **Chapter IV**

## **Going to Competition**

In most situations, teams first compete at the **regional** level. Those who place at this level advance to **Association Finals** at the state/province/country level, according to qualification criteria set by the individual association. Teams that place here are eligible to compete in the annual **Odyssey of the Mind World Finals**. In 2015, World Finals will be held at Michigan State University, from May 20-23.

Teams in areas that do not provide official competitions before World Finals may apply to go directly to World Finals and are approved on a first-come, first-served basis. These teams must apply to CCI by April 1 of the program year to be eligible. They may also be allowed to participate in a neighboring state's official competitions, with champions being selected from each state represented. If the team wishes to do this, they must contact the Association Director of the neighboring state to learn the details. Contact your Tournament Director for specifics regarding the competition. In most cases you will be mailed or emailed this information after you register or qualify.

#### On Competition Day

Teams may be required to register at a central location upon arrival. They are given a scheduled time to compete in Long-Term and in Spontaneous. Sometimes these are on different days, but often they're on the same day with sufficient time in between.

Teams should report to the area for their problem and division 15 minutes before they are scheduled to compete. A judge will then direct them to wait in the Check-In Area. Anyone may help the team move props into this area. When the competition has ended others may help the team remove items and clear the site. Parents and others should remember that if they carry an item for the team and it breaks, only the team may repair the item. Teams are welcome to look at the competition site before this, but are not allowed to rehearse on site on any competition day.

Either in the Check-In Area or the Staging Area, depending on the competition site, a judge collects the team's paperwork, and checks for footwear and other requirements of the problem. The team remains here with all its props and materials until the Timekeeper gives the signal to begin.

#### **Checklist for Competing in Long-Term**

In competition, each team must provide the following items for its long-term solution along with any forms required by the local competition's Tournament Director. The team members must

fill out all of their forms on their own with the exception of Division I, where the coach may write for the team but the team members must dictate what is to be written. Teams should keep an extra copy of all their forms. Most of the following items will be examined and/or collected by the Staging Area Judge:

- Four completed copies of the Style Form.
- One completed Cost Form.
- One completed Outside Assistance Form.
- One membership sign.
- Problem clarifications specific to the team's solution.
- All props, costumes, etc. necessary to complete the problem solution, except those listed in the problem under "Tournament Director Will Provide."
- Any items listed in the problem under "Team Must Provide."

#### **Special Situations**

Once a team submits a roster for a competition, it may not change the roster for that competition unless first approved by the Tournament Director.

Any team member may compete in more than one problem; however, a team member may not enter competition in the same problem for more than one team.

Special requests will be accommodated in extenuating circumstances. If a team has a special request it **must submit it in writing** at the time of registering for a tournament and check with the Tournament Director two weeks in advance of competition to make sure the request will be honored. Some reasons to submit a special request are:

- When a team member is competing in more than one problem.
- If any of the members do not understand and speak the language used in competition.
- If the team includes a member who is disabled. The team must provide the nature of the disability and the areas (Long-Term and/or Spontaneous) in which the team member may be participating. For some spontaneous problems, a disability, such as color blindness or a reading or learning disability, may affect the team's performance.
- Food allergies and other medical concerns that require special attention.
- If a team can absolutely not compete at a certain time of the day during the tournament.

#### **Competition Scoring**

The team that earns the highest raw score in its division and long-term problem is awarded the maximum score. All other teams receive a percentaged score based on the maximum raw score. The same percentage-based scoring applies to the spontaneous problem competition and Style.

The total **combined long-term**, **Style**, **and spontaneous** percentaged scores (with penalties deducted) determine the winners in each problem within each division. Final scores are carried to two decimal places. Ties are declared when a team's score is within one point of the highest score in that place. Example: final scores are 294.51, 293.57, 293.11. First place is 294.51; however, 293.57 is not a full point less than 294.51, so this becomes a tie for first place. The score 293.11 is more than one point less than the highest first-place score (294.51), so it is considered second place.

#### **Getting Long-Term Scores**

On competition day, before the awards presentation, judges will tell coaches when they can pick up the team's long-term raw scores. Teams will have the opportunity to get a copy of its averaged Style scores. The procedure for picking up scores will be determined by the Tournament Director. Coaches will be asked to initial their team's scoresheet to verify the time they received it.

Once coaches review the team's long-term raw scores with the judge, they have 30 minutes to raise any questions. All raw long-term scores become official 30 minutes after the last team in a problem and division has competed, even if a coach has not taken the opportunity to review the team's long-term score. If a coach is denied a review, they should report to the problem captain.

Only long-term raw scores and averaged Style scores are given to teams; individual long-term, style and spontaneous raw scores are not provided to the teams.

#### **Questions About Scoring**

Should a team question a scoring element, it should discuss it with the Head Judge and, if necessary, the Problem Captain. If the question involves an interpretation of the rules and if the team is not satisfied with the explanation given, the team may ask that a tribunal be convened. A tribunal usually consists of three persons who have a thorough knowledge of the problem's rules. The tribunal will review the rule in question and, if necessary, talk with the coach, team members and/or judges involved. Once the tribunal makes a decision, its decision is final. Tribunals will not be convened for questions regarding subjective scores or questions in areas such as whether

something or someone was across a line or within a certain area. In short, a tribunal is to be convened only when the question regards a rule infraction. Issues that arise as to whether or not something happened or did not happen during a team's performance are not eligible for a tribunal. In no case will a videotape be used to make a decision. Results are official once the tournament has ended. If there is an objection, the concern must be submitted to the local Regional or Association Director. That person may pursue the inquiry or make a final ruling. Results from Association Tournaments will not be overturned by CCI. CCI will work with teams and associations to help evaluate the situation; however, the association has the final say. Remember, scores in subjective areas will be different for different people and at different tournaments. Getting a higher score at one level of competition does not guarantee it will remain as high at the next level of competition.

#### **The Spontaneous Competition**

At its assigned competition time, the entire team enters the spontaneous room. Though teams may have up to seven members, only five will participate in solving the spontaneous problem. This way, the team is not at a disadvantage if a member is unexpectedly absent from a competition or is unable to participate in the type of problem given. If a team has five or less members, all members must compete in spontaneous. Be aware, however, that competing with less than five members may have an adverse effect on the team's performance or its ability to achieve the maximum score possible.

At the team's competition time, a judge calls all the members into a room and states the type of problem the team must solve. The team then decides who will participate. Once a team decides which members will solve the problem, it may not make changes.

The nonparticipating team members have the option of leaving the room or sitting quietly to watch. Allowing these team members to stay in the room makes them feel that they are part of the solution and may eliminate the desire to discuss the problem later. However, they may not talk, signal, or intervene in any way. If they do, the team will not be penalized but those members will be asked to leave the room while time continues.

Every team should find its best formula for competing in each type of spontaneous problem, but it's a good idea to prepare every team member for any type of problem in case someone cannot attend a competition unexpectedly.

In spontaneous competitions, the team receives two copies of the problem to follow as the judge reads the problem aloud. The team may refer to its copies throughout the competition.

In a hands-on spontaneous problem, teams may designate one member to review the rules of the problem while the remaining members work on the solution. That person makes sure the team understands the intent of the problem and is solving it properly. If judges are aware that a team obviously does not understand the problem's intent or rules, they will bring this to the team's attention and tell them to read the problem carefully. The judges will help the team understand the problem but will not help the team solve the problem. Here are some reminders that will help teams in competition:

- Before entering the spontaneous room, know which members will compete in each type of problem.
- Listen carefully to the judge reading the problem, but also refer to the provided Team's Copies often to be sure to stay within the problem's intent.
- If there is any uncertainty about an aspect of a problem, ask the judges questions. Time will not be stopped, but a misunderstanding or wrong assumption can lead to a low score.
- There are many possible skills that could be applied in hands-on problems, including building, strategy, measuring, communication, etc. Try to include specialists for various skills when choosing who will compete in hands-on.
- In verbal spontaneous, speak loudly and clearly. Some verbal problems allow for only a limited number of responses. It is best to take the time to think of something creative and earn more points for each response, rather than responding quickly with common responses, scoring low points and leaving time remaining.
- For all types of spontaneous problems, the teams who have practiced often and practiced many kinds of problems will generally be more relaxed and better prepared to think creatively and constructively.

## **Awards**

reative Competitions, Inc. encourages the Tournament Director of each competition to present every participant with a certificate of participation and to present awards to topplacing teams, that is, first, second, and third place. These awards may be trophies, plaques, ribbons, medals, or special certificates. At World Finals, first-, second-, and third-place team members each receive a medal and the team receives a trophy.

## Ranatra Fusca Creativity Award

The Ranatra Fusca Creativity Award represents the essence of the Odyssey of the Mind. It is presented to teams or individuals who exhibit exceptional creativity, either through some aspect of their problem solution, or an extraordinary idea beyond the problem solution. A successful problem solution is not a criterion for winning the award; rather, the award is a way to acknowledge and encourage creative thinking and risk-taking.

Ranatra Fusca is the term for a classification of water insect. Although this may seem a remote association to creative thinking, the name has a special meaning in Odyssey of the Mind. The Odyssey of the Mind was born from a college class taught by its founder, Dr. Sam Micklus, in which he assigned students to create a flotation device to transport them across a pond. One student designed a water strider-like contraption. The device did not solve the problem because of its inability to maintain proper balance; however, if given the time and opportunity to "go back to the drawing board," the student would have been able to correct this and cross the pond. Even though the device did not work properly, the idea was exceptionally creative.



The design limitations disallowed gasoline engines. This student used an auto starter with a battery as his propulsion. He is sailing along here at 6 m.p.h.



Student tried to walk on water. Good luck



The uniqueness of this design was the use of cardboard to construct the device. In the background a "Hamster Cage" design allows students to run inside as a means of propulsion.

Teams that earn a Ranatra Fusca Creativity Award at the state/province/country level of competition are eligible to advance to World Finals. Ranatra Fusca winners at the World Finals level receive a medal and have their team name engraved on the Ranatra Fusca trophy. This has been a tradition since 1981, and the trophy is on display each year at World Finals.

#### **OMER's Award**

OMER's Award is named for the Odyssey of the Mind raccoon mascot, OMER, in recognition of individuals or teams who demonstrate outstanding sportsmanship, exemplary behavior, or exceptional talent. Recipients of this award may be coaches, team members, parents, officials or anyone else that tournament officials or directors feel exhibit these traits. This award is not intended to reward creativity.

Anyone may inform a tournament official of a possible OMER's Award candidate. That official will then determine if that person should be nominated. All nominees are reviewed by a panel that determines the final recipients. At World Finals, each OMER's Award recipient receives a medal.

## **Odyssey of the Mind Creativity Award**

Each year Odyssey of the Mind recognizes an individual and/or organization for extraordinary creative achievement or exceptional endeavors. This award is presented during the World Finals Awards Ceremony. Past winners include **The Library of Congress** for its mission to preserve a universal collection of knowledge and creativity; **Peter Yarrow's Operation Respect**, for its "Don't Laugh At Me" program; **Blue Man Group**, for using innovative and artistic techniques to entertain others; **National Association for Gifted Children**, for supporting talent in children; and TV personality and artist **Bob Partington** for inspiring students with his art that combines STEM skills, sculpture, and more.

## **Odyssey of the Mind Spirit Award**

Each year Odyssey of the Mind recognizes an individual involved in the program who, through personal action, demonstrates the encouragement and development of cooperation, self-respect, and the appreciation and understanding of others. At the Odyssey of the Mind 2014 World Finals, this award was presented to Eric Lundberg, Wisconsin Board Member and Scoring Program creator.



2014 Spirit Award recipient, Eric Lundberg.

## **Chapter V**

## **Program Rules**

every problem in every division. Each problem has its own specific set of rules (limitations) that the team must follow as well. Problem limitations supersede the rules in this guide; however, problem clarifications supersede both of these. In addition to the rules listed below, teams must comply with local, state/provincial and federal regulations, including regulations for specific facilities. If you have a concern, contact the person qualified to provide the information you need.

## **Rules That Apply to All Problems**

- (1) A team must be affiliated with a current member to compete in a tournament.
- (2) A team must present a long-term problem solution to receive score for Long-Term and Style at a competition. A team may participate in Spontaneous without participating in Long-Term but will not be ranked.
- (3) If a team omits a portion of the solution that is not scored under either Long-Term or Style, judges will assess a Spirit of the Problem penalty. If the omitted required portion is scored in Long-Term or Style, the team will receive a zero score for that scoring category even if it is scored on a sliding scale that begins at one. There is no additional penalty and scoring categories that rely on that portion taking place are eligible for score. For example, if a problem requires an outdoor scene that is scored for its appearance, creativity, and artistic quality, but the scene is portrayed as being indoors, the team will receive zero score for the appearance of the scene. However, it will receive score for creativity and artistic quality of the scene.
- (4) No real animals may be used in any solution. This does not include manufactured items of any kind.
- (5) Judges may not become part of the problem solution or Style presentation. During its Long-Term competition time the team may ask judges questions; however, the judges will answer only if they decide it is appropriate. The judges will only speak to the team members if they feel it is appropriate or it is required in the limitations of the problem. In Spontaneous, judges will always answer questions. The team may not involve the judges in its presentation

in any way and any reaction or participation from the judges or audience does not count for score. Judges will not use anything provided by the team to view special effects, such as 3-D glasses. Also, if playbills are listed as a Style category, the team must give it to the Staging Area judge with the rest of its paperwork. Nothing should be handed to the judges during the 8-minute competition time. Teams may not throw anything into the audience.

- (6) During their competition time, teams may ask the audience for a reaction, such as applause, boos or laughter. However, if a team involves the audience in more than a general way, for example, specific dialogue or interaction between the team and a member of the audience, judges will assess an Outside Assistance penalty.
- (7) Once competition time begins, team members may go into the audience and interact from there while the remaining team members are in the performance area.
- (8) Nudity, profanity, vulgarity, violent acts, and ethnic/racial slurs are not permitted. This includes the inappropriate use of potentially offensive words or actions. Teams may *simulate* violent acts during a performance only.
- (9) National anthems or official pledges may not be used in the problem solutions. These require actions by others, such as standing or saluting, which may disrupt another team's presentation.
- (10) Judges will not assess any penalty more than five times unless the problem states "each offense." However, the value of the penalty may increase with each offense if the penalty is listed in a range of points, for example, -1 to -100.
- (11) All parts of a problem solution and the containers they are shipped in must fit through a doorway that measures 28" x 78" (.71m x 1.98m), and they must be able to stand or be placed in an upright position in a standard room (ceilings 7.5-8 feet (2.28-2.43m) high). This also applies to containers that are holding parts of the team's solution. A penalty will not be assessed if a part exceeds these dimensions; however, some tournament sites may not be able to accommodate them. Tournament Directors are under no obligation to provide time to disassemble and reassemble these items to bring them into the room and the team must not alter the building in any way.
- (12) **Check-In/Staging:** The Staging Area Judge will meet with the team in the Check-In Area. Generally, if a competition site requires doors to be closed when teams are performing, the Check-In Area is outside of the competition room. This is where the Staging Area Judge will

meet the team to collect paperwork, check foot coverings, and so on. When ready, a judge directs the team to come into the competition room and wait in the Staging Area for its performance to begin. The team will move all of its materials from the Check-In Area into the Staging Area. Any materials remaining after approximately 3 minutes may be moved by the judge to allow the next competing team to enter the Check-In Area. When the team is in the Staging Area and the judges are ready, the 8-minute performance time will begin and the team may start its performance while setting up.

- (13) With the team's permission, others not on the team may help to move problem solution items into the Check-In Area and the Staging Area. Others may also help the team remove items from the competition site when directed by the judges. However, until the team is dismissed, no one may enter the competition site.
- (14) **Forms:** Required forms may not be altered. They may be photocopied or scanned into a computer, but lines may not be moved, spaces added, etc.
- (15) No one, including the announcer or any other judge, may read aloud to the audience any introduction or description of the team's problem solution prior to the team's performance. If the team wants something read, it may do so during its competition time.
- (16) Weapons are prohibited from the competition site and tournament venue. If an actual weapon is discovered it must be removed from the site immediately or it will be confiscated. There is no point deduction. Team-created replicas of weapons that are easily mistaken for real weapons are also prohibited. They must either be changed to look less realistic or be removed from the competition site or they will be confiscated. There is no point deduction. Props that appear and/or are used as a weapon in the performance are allowed provided they are obviously not real and pose no threat. These include team-made props and toys that do not look like real weapons, such as water pistols, plastic swords, etc. If a team uses a fake weapon in its performance it must confirm with the Staging Area Judge that it is allowed.
- (17) **Pre-made visual or audio enhancements:** Teams must present their problem solutions live. They may not pre-record an entire problem solution in any medium. The team may use commercially produced audio-visual materials if, in the judge's opinion, they are not a major part of the problem solution or Style. Required scoring items must be solved by the team

members and presented live, but they do not have to be created live. For example, teams can have an image they created appear on a computer screen for score, but it must appear during the 8-minute performance. Also, items such as a backdrop that appear in a prerecorded video will not be scored unless they appear in the live performance. Persons other than the team members may appear on team-made recordings as long as their contribution is commercially available and is not created to be part of the solution.

Team members must create any media that is a major part of their solution. Duplicates, no matter how they are produced, are not considered to be created by the team. For example, downloading music, printing or copying pages, etc. is not considered team-created and may not be used for scored elements unless modified or combined to make something new.

If a team writes its own music or words, or adapts a standard piece of music to fit its presentation, no one other than the team members may transpose the music, or perform the altered words or altered music on the recording. If the team members alter only the words, they must say or sing them, but anyone may play the unchanged music.

(18) **Safety and damage control:** No part of the problem solutions may cause damage to the facility or injury to anyone. If judges deem any act or item as potentially dangerous, they may make a team demonstrate that it will not cause injury or damage. If not satisfied by the team's demonstration, the judges will not allow the team to include that part of the solution.

If an unacceptable risk of personal injury or a hazardous situation occurs, judges will stop that portion of the team's presentation. They may also assess a penalty. Teams must use safe chemicals at all times. If attempting to create a specific effect with chemicals, the resulting effect must be safe and clean. Unsafe chemicals and unsafe reactions are not allowed. For example: Combining Mentos candy with soda is not allowed. While they are safe ingredients they create an unsafe reaction and are not permitted.

The following items are not allowed to be used in the team's presentation of its solution:

- Lighter-than-air balloons (e.g., helium) that are not sufficiently tethered and/or weighed down. That is, those that will float uncontrollably upward are not allowed.
- Items that are excessively hot or cold (including dry ice)
- Items that leave a residue (some types of fire extinguishers, some types of fog machines, etc.)
- Internal combustion engines
- Flammable fuels

- Smoke bombs or similar items
- Fires in any form, including lighted candles and sparklers
- Liquids that can stain or cause other floor damage
- Emergency response alerts, i.e. fire/smoke alarm.
- (19) Teams may use strobe lights in their performance, but they must first inform the Staging Area Judge and/or Timekeeper. The Timekeeper will announce this to the audience and give anyone who would have a problem with them an opportunity to leave the room.
- (20) **Foot coverings:** Due to health and safety regulations at many competition facilities, the bottom of the feet must be covered by a material that is generally non-penetrable. That is, the covering should prevent splinters and small shards of glass from penetrating the foot. If the foot covering comes off during the presentation, the team will not be penalized, as long as it is replaced. The member who loses it must stop performing until then, or the judge will make that member stop. Judges may help the team member retrieve the foot covering. The other team members may continue performing as usual.
- (21) **Damage to the floor:** Teams must be careful not to cause damage to a competition site at any time. Remember, floor damage can occur when moving props as well as during the performance. Judges will examine the condition of the floor before each performance. If a team damages the floor, whether intentional or non-intentional, the team is **financially responsible for any repairs necessary and** subject to penalty in the following degrees:
  - Scuff that is removable with soap and water will not be penalized.
  - Scuff that cannot be removed with soap and water, but there is no other damage: -15 points.
  - Stain on a carpet: -25 points.
  - Damage to the floor that requires new varnish: -25 points.
  - Carpet tear or damaged tile: -50 points
  - Damage to the floor that requires sanding and new varnish: -50 points.
  - If, during the presentation, the team causes damage to the floor and does not stop after being warned by the judges: -100 points and the judge will call "time" and stop the presentation.
  - If, prior to the presentation, judges determine that a solution or part of a solution will likely cause damage to the floor, they may prevent the team from presenting its solution or that part of its solution.

- If the team causes intentional damage to the floor: -200 points and the judge will call "time" and stop the presentation.
- (22) **Use of batteries:** Unless a problem states otherwise, only unmodified, commercially produced sealed batteries may be used. The combined measurement of any commercially produced battery, battery pack or battery charger is limited to 15". That is the length, plus height, plus width, all measured at the widest point (excluding battery terminals) must not exceed 15".

All batteries used must be available for checking by Officials during the Check-in process. Batteries in items such as cell phones and computers are excluded from this requirement.

Since almost every battery-powered device does not use just one cell at a time, teams may group permitted cells together to form higher voltages or currents. Commercially produced battery packs that fall in the allowed battery types may be used. Teams must ensure that each battery system, including all inter-connections, is safely designed for all conditions encountered during use and otherwise completely appropriate for the desired application. An assembly of materials that is only arguably functioning in a manner similar to a battery is not considered a battery.

### **Battery charging**

Be sure the charger used is the correct one for the battery being charged. Teams must use a commercially manufactured charger and follow the directions for its use. Adults should perform or supervise any battery charging. This is not considered outside assistance. Batteries may not be charged at the competition site.

#### A little common sense

- Wiring that conducts electricity and all connectors to batteries must be insulated.
- Regardless of what a battery is made of, keep it away from open flame and extreme temperature variations. Explosion is a real threat for batteries that reach their boiling point. Do not let a battery get hot to the touch.
- Do not short circuit batteries.
  - Batteries should be kept isolated from each other and metal objects to prevent external short circuits. Do not store batteries loosely, and do not place them on metal surfaces.
  - Before batteries are inserted into a circuit, the circuit should be tested to avoid short-circuiting or charging the battery.

- Be environmentally conscientious: Dispose of batteries according to manufacturers' recommendations; e.g, NiCad should be recycled, as the cadmium in NiCad batteries is a toxic metal.
- (23) **Membership Sign:** All teams are required to have a membership sign visible throughout the presentation of its long-term problem solution. (See page 44 for Membership Sign requirements.) If the membership sign falls down or is obstructed there is no penalty provided the team fixes the situation in a timely fashion.
- (24) Copyrights: Members may use current long-term problem titles and icons and may photocopy Odyssey of the Mind materials for distribution within the membership during the program year, but these materials are copyrighted and may not be distributed beyond the membership and without permission for future use. In all areas music, visuals, written word, characters it is the team's responsibility to avoid copyright violations. It is illegal to use and reproduce copyrighted material without the owner's permission. The team should find out if a work is copyrighted and obtain permission to use the work. Judges will not require teams to produce a letter of permission to use a copyrighted work, since they cannot ascertain who holds the copyright. Therefore, they will not penalize a team for not producing a letter of permission. However, teams must be aware that, in some cases, they could be prosecuted by copyright holders if they use copyrighted material without obtaining permission. It is up to the team to determine what, if any, copyright laws apply to any non-team-originated material it wishes to use. Neither CCI or its affiliates can assist teams seeking such information or permission.
- (25) **Trademarks:** Current Odyssey of the Mind members are allowed to use the following copyrights and trademarks, which are federally registered to Creative Competitions, Inc., in their solution, for advertising or fund-raising purposes within their membership area, and for program awareness. Teams may produce tee-shirts and similar items bearing any of these marks for their own use. However, if they intend to offer any items for sale that bear the marks, they must first secure written permission from their Association Director or CCI and cannot sell the items online, i.e. ebay.

• Odyssey of the Mind®

- R
- OotM<sup>TM</sup>

- Creative Competitions<sup>®</sup>
- OMER®

- Current Long-Term Problem Icons
- · (sum
- OMER's friends

• Current Long-Term Problem cover art

The team must assume responsibility for using any other registered trademarks such as the NIKE swoosh, McDonald's golden arches, etc. Teams must be aware that they could be prosecuted by trademark holders if they use registered marks without obtaining permission from the owner. No team is allowed to use *World Finals* or the WF logo. Teams and/or any other group must obtain permission from its local association or CCI for the use of any other OotM trademark or copyright to be used at World Finals.

- (26) Lights will not be dimmed at any competition site. If necessary, contact your Tournament Director for site specifics such as the size of the performance area, type of floor surface, etc.
- (27) Don't share your solution until after World Finals. This includes posting it online. Also, don't trust ideas, solutions, suggestions, etc. that others provide.

## **Penalty Categories**

very problem has its own set of penalties, and the team must be aware of the penalties it could incur in solving its problem. The most common penalties are explained below. In most cases, omission of scored problem requirements carries no penalty except loss of score. No one is allowed to change the value of a penalty category or create penalties that are not listed in the problem or below.

## "Spirit of the Problem" Violation (each offense, -1 to -100 points)

Each problem, under "A. The Problem," explains what is expected of teams to solve the problem. Each problem has infinite possible solutions. However, each has an underlying objective we call the Spirit of the Problem. If a team circumvents the basic objectives of the problem or violates rules that are not scored and for which there is no specific penalty listed, it will receive a Spirit of the Problem penalty.

## **Unsportsmanlike Conduct** (each offense, -1 to -100 points)

Odyssey of the Mind teaches values such as teamwork, integrity, and respect for others. An Unsportsmanlike Conduct penalty will be assessed for the use of any type of profanity, nudity, or whatever else may be considered by the judges to be unacceptable behavior. This includes the derision of others, including fellow team members. Teams may be penalized for improper behavior in many regards including the behavior of a coach or parent, complaining about another team, misbehavior around campus, etc. Penalties may be assessed retroactively and may be applied to future events.

## **Incorrect or Missing Membership Sign** (-1 to -15 points)

To ensure that the judges score the correct team, and to be recognized by the audience, every team must have a membership sign that is readable from a minimum of 25 feet away throughout the presentation of its long-term solution. If the team fails to provide a sign it may create one while in the Staging Area. If it is not visible part of the time there is no penalty. If it is not visible most of the time it will receive a penalty. The sign must be created by the team. It must show the team's membership number as it appears on the membership card, and it must show the membership name that appears on the card. The name may be spelled out or abbreviated, as long as the abbreviations are recognizable by the judges. For example, George Washington High School may

read George Washington HS or Geo. Washington HS, but GWHS is insufficient. If a membership card contains any other information, such as Team A, Team B, and so on, that must appear on the sign as well, either spelled out or abbreviated, e.g., Tm A. This required information on your membership sign must appear in the language of your tournament host at all times. Any other language that appears on the sign will be considered part of the sign's decoration.

The team may add to its membership sign as it wishes, and the sign may change appearance during the presentation; that is, it may rotate, blink, etc. The team may have more than one sign but only one will be the official membership sign that must be visible during the performance and scored if it is listed as a free choice Style category.

#### Outside Assistance (each offense, -1 to -100 points)

Students learn best when they complete tasks on their own, and they develop a sense of pride and increased self-esteem when they go beyond what is expected. To ensure that team members get the full benefits of participation, and to ensure fairness, team members must design and create all aspects of their problem solution. This includes their membership sign, props, all technical requirements (vehicles, structures, etc.) and costumes. These must either (1) be made by the team members or (2) be put together by the team members from commercially produced parts. If team members are not able to make a solution, prop, costume, or sign that they have designed, or if a coach feels the tools they wish to use to make an item are too dangerous for team members to operate, then the team members must find another way to construct the item or redesign it so they can make it themselves.

Although no one may assist the team members in solving the problem, it is not Outside Assistance to use something that was created by someone who is not on the team — provided that it was not created to help solve the problem in any way. For example, if a school has an "OotM closet" where it keeps materials used from past years, future teams may select and use those items without penalty. If the materials were created by the members of the current team, that is, there are no members from the original roster missing from the current one, they will be considered team-created. Otherwise, they will be judged as commercially produced. These items, such as props and backdrops, will be considered the same as items found in a thrift shop, school theater department, etc. Any commercially produced kit that is assembled as intended by the manufacturer is not considered team-created. Using commercially produced kit parts in a way that is different from the intent is considered team-created.

Teams must complete the Outside Assistance Form in the Appendix and give it to the Staging Area Judge prior to its performance. They must state whether they had any outside assistance and, if so, the nature of that assistance. The judges will assess an Outside Assistance penalty based on how crucial the assistance was to the team's solution.

Coaches act as facilitators, but they are not allowed to suggest how a team should solve a problem. They may pose thought-provoking questions, but they should never hint at a solution. If the team asks for an opinion, the coach should respond, "You decide." Unless a situation is deemed potentially dangerous, always let the team make the final decisions when developing a solution.

At competition, others are allowed to help the team transport props and other problem materials into the Check-In and Staging Areas. However, others may not help the team assemble backdrops or anything else, or apply makeup, fix costumes, etc. If they do, the team will receive an Outside Assistance penalty. Outside Assistance penalties are based on the judges' observations and/or the team's statements, not on hearsay from others.

Once the team begins working on its long-term problem solution, if a team member leaves the team for any reason, that person may not be replaced, since he/she contributed to the problem. If a team member is replaced, the team will receive an Outside Assistance penalty.

Parents and other supporters may act as tutors or instructors, but they must not make suggestions on how to solve the problem. For example, a parent may teach the members how to sew if they ask, but cannot suggest that they sew and/or design a costume for the team's solution.

## **Over Time Limit** (-5 points for every 10 seconds or fraction thereof)

There are two types of time limits to Odyssey of the Mind Long-Term problems. First is the No Overtime Category. These problems provide 8 minutes for the team to do everything. This includes moving items out of the Staging Area and onto the competition site, setting up sets and props, performing the skit, completing technical requirements, and so on. When 8 minutes expires the Timekeeper will call "time" and all activity will end for that presentation. There is no overtime and no penalty will be assessed.

The second type is the Overtime Category. These problems provide 8 minutes for all activity as well. However, if the performance exceeds 8 minutes the Timekeeper will allow the performance to continue for up to one more minute and, if the team does not finish, will then call "time." If the team goes overtime it will incur a penalty as described in the problem, but can still be scored normally for anything that occurs in that one-minute time period.

Each spontaneous problem has its own specific timing system. Sometimes it is one block of time to solve a problem and other times it is two time periods, one to prepare and one to work for score. Overtime is never allowed in spontaneous. The judge calls "time" at the end of each period and the team must stop, so there are never any penalties for exceeding the time limit.

### Over Cost Limit (-1 to -100 points)

To maintain an equal playing field among teams, each problem has a cost limit. This is the maximum allowable total value of the items used in the team's final problem solution at the competition. All materials used in the presentation of the team's solution, except those that are exempt from cost, must be counted in this value (see pages 48-49). The team must include an item's value even if it is borrowed or donated; however, items may be valued at "garage" or "yard" sale prices. This is a used, or second-hand, price. Items purchased new must be listed at full price, and the team should retain the receipt. If the team uses only part of an item, for example, half a can of paint or a segment of a 2 x 4, the team is required to list the value of only the portion used.

If a team exceeds the cost limit, it will be penalized. If a team fails to list any of its items on the Cost Form, the Staging Area Judge will allow them to add the value of those items. If adding the value puts them over the cost limit, judges will assess a penalty.

Each team must give the Staging Area Judge a copy of its completed Cost Form (see Appendix) before it begins its long-term presentation. The value of materials used must be listed on the form in the currency used by the country where the competition is held. Cost limits are given in United States dollars. Associations will announce their official exchange rates no later than October 15 of that program year. If these are not published, non-USA teams must use the exchange rate for their country as of October 1 of the program year to determine material values.

#### Itemizing materials on the Cost Form

There are three basic categories for items: (1) cost, (2) assigned value, and (3) exempt. Most items fall under the heading "cost." For cost items, the general criterion for pricing is its standard value; that is, could any other team duplicate the problem solution for the same amount of money? This is subject to determination by the judges; therefore, teams should be able to verify an item's value through receipts and/or price lists if any questions arise.

On the Cost Form teams may combine items used in small amounts such as duct tape, glue, string, staples, crayons, paper clips, paper, paint and small hardware items (nuts, bolts, nails, screws, etc.), and calculate them as miscellaneous items. Anything that the team members wear

that enhances the performance must be counted in the cost and listed on the Cost Form. However, the team may use garage sale or a used value for all items of costuming, including street clothes. Team-made t-shirts not considered a costume can be valued at garage sale prices even if all performing team members are wearing them. Any elaboration of foot coverings must be included in the cost as well.

The cost of items such as crutches, wheelchairs, etc. required by a team member are generally excluded from cost. For example, if a team member breaks her leg and requires a wheelchair, the wheelchair does not have to be listed on the Cost Form. However, if the wheelchair is decorated, the cost of the decorations must be included. If the wheelchair becomes part of a vehicle or the wheelchair becomes part of a device used to rotate scenery, rather than just allowing the team member to move around the performance area, then the cost of the wheelchair must also be included.

Rental equipment, such as lights, used in the presentation must be counted for a one-day rental fee. Teams must present a receipt or price list for a one-day rental. Assigned value items are as follows with the assigned cost. However, if the actual cost is legitimately less than the assigned value the team may list the actual cost.

#### Assigned value items

The following items must be intact and used for their intended purpose. If they are decorated, the cost of the decorations will be in addition to the assigned value. The following list shows the categories of items and their assigned value.

- (1) Commercially produced musical instrument and its case, including **required** peripherals such as a stand, amplifier, and speakers. VALUE: \$5 or actual cost if less.
- (2) Any type of audio or video recorder or player and speakers to hear the sounds if applicable (including radios and MP3 players). VALUE: \$5 or actual cost if less.
- (3) Audio-visual cart. VALUE: \$5 or actual cost if less.
- (4) Laptop or desktop computer system (including monitor, keyboard and connecting cables). Smartphones are considered computers. VALUE: \$10 or actual cost if less.
- (5) Projector of any type. VALUE: \$10 or actual cost if less.
- (6) Television set or monitor (not used in conjunction with a computer). VALUE: \$10 or actual cost if less.

#### **Exempt items**

Certain items are exempt from being counted in the cost as long as they remain intact and are used for their intended purpose. These are items considered accessible to all teams without a cost associated with them. They are limited to the following items. Anything not listed below that is used in the presentation of the team's solution must be shown on the Cost Form.

- (1) Extension cords and multiple plugs.
- (2) Batteries.
- (3) Chairs, stools, tables and desks.
- (4) Jewelry, such as wristwatches, earrings, rings, etc., and street clothes that do not enhance the solution or contribute to a costume. Remember, if a team is wearing identical street clothes such as matching shirts, they would count towards cost because they appear to be a uniform, therefore enhancing the solution (see pg. 48).
- (5) Problem-specific shirts sold by CCI at www.odysseyofthemind.com/shop.
- (6) Trash items items that are usually discarded such as cardboard cartons, milk containers and scraps of wood that may be altered from their original state are exempt from cost. Used materials that are recyclable and have value such as a deposit are considered trash materials and are exempt from cost.
- (7) Tool kit Tools used as intended to build and/or repair any part of the solution that do not enhance the performance. For example, a screwdriver used to repair a prop is exempt unless the appearance of the screwdriver and/or the way the screwdriver is used enhances the performance. The tool kit must be in the Staging Area when time begins and may be used on the competition site for setting up the performance or for repairs. If, at any time, their appearance or the way they are used positively impacts the performance they are no longer exempt and the team will receive a Spirit of the Problem penalty.

Note: Items such as storage bins, casters, or dollies may be used to move props from the Staging Area to the competition site, as long as they are not used in the presentation. They must be removed immediately after the item they are moving is placed in the competition area. If they are not, their cost will count in the problem solution.

## Safety items exemptions

The following safety items are exempt from cost:

- (1) Personal prescription items of team members such as eyeglasses and hearing aids.
- (2) Floor coverings, such as drop cloths, that are used only to protect the floor, or mats used to prevent injury to a team member.
- (3) Required foot coverings that are worn as they are commercially produced. If anything is added to the foot coverings, the value of the additions must be counted. This exemption does not apply to shoes with built-in wheels. These must be counted in the cost and must also be approved for use in the competition facility by the Tournament Director.

## **Potential Reasons for Discipline**

isciplinary action may be taken against a team in certain situations. This is a decision of the judges and/or Tournament Director. Possible reasons for disciplinary action include, but are not limited to, the following:

- Copyright violation copying Odyssey of the Mind materials for non-members.
- Entering teams in competition beyond the number allowed for the membership.
- Failure to include all names of current team members on the roster, as well as the names of any other members who were on the team at any time during the program year.
- Entering a team that includes students not permitted by the rules to be on the team.
- Entering a team in the incorrect division.
- Having a performance videotaped with the intent of using other people's ideas.
- Excessive Outside Assistance.
- Serious or multiple Unsportsmanlike Conduct penalties assessed during a competition.
- Revealing the spontaneous problem in violation of the rules.
- Coaching misconduct or intentional violation of the rules.
- Violation of federal, state/provincial or local laws.

## **Possible Disciplinary Action**

Teams and/or individuals will be disciplined according to the type and scope of infraction they commit. In some instances the team will be given a written warning. This will come from the Tournament Director or the Association Director and be sent to the coach of the team and, if appropriate, the parents of the team members. Some behavior will result in immediate disqualification and removal from the event. This is at the sole discretion of the licensed association and/or representative of the tournament host site. For World Finals, CCI will also have authority to take action regarding inappropriate behavior. Possible disciplinary action includes:

*Probation:* Specific time period where repeat infractions will lead to automatic suspension and/or denial of participation of a coach, team member, team and/or membership.

Suspension: For a specific time the suspended party may not compete or be associated with a competing team, or a team may perform/participate only as a demonstration in an official tournament. This may be a one- to three-year period. The suspended party may appeal the decision to Creative Competitions, Inc. The suspended party has 15 days to file a written appeal from

the time of receipt of a written discipline procedure from the licensed association. The appeal will be presented to CCI and will be reviewed in a timely fashion. CCI's decision is final.

Denial of membership or participation: A team, coach or team member may be denied participation in the Odyssey of the Mind program for a specific period of time. However, the team, coach or team member will be afforded the opportunity to defend any claims against them.

Disqualification: The team will be disqualified from the competition in which the violation takes place. If the decision to disqualify is made after competition is over, the licensed association, or the competition tribunal, has the right to declare a team ineligible to move to the next competition level and may send another team in its place. This effort should be coordinated through the Association Director.

Spontaneous problems cannot be revealed until the tournament is completed. At that time, team members may discuss the problem with the coaches and non-participating family members. No one may share the information with anyone else until that level of competition is completed around the world. For example, no one can discuss an Association Finals spontaneous problem until the last Association Finals is completed. Violators will be subject to disqualification and/or other disciplinary action taken against the entire team.

Anyone who shares ideas and/or solutions with anyone who is not on their team will be subject to disqualification and/or other disciplinary action taken against the entire team. Those receiving ideas and/or solutions are also subject to penalty. For example, if a team member posts a description of its solution to a chat room, that person's team will be disqualified or suspended, and those who participate in that chat room must include the incident on their Outside Assistance Form to avoid disqualification.

Penalties for Unsportsmanlike Conduct, Spirit of the Problem and Outside Assistance are in each problem. However, Odyssey of the Mind reserves the right to penalize beyond those listed amounts if the situation warrants.

## **Chapter VI**

## **Glossary**

The following words and phrases are commonly used in OotM problems. If a word appears in italics in a long-term problem, it is defined in the Problem Glossary or it is defined below. If it appears in both, use the definition in the problem. These definitions are written for the purpose of solving OotM problems and may differ from what is found in a dictionary. Some of the terms are also used in spontaneous problems.

*Appearance* – How something looks, that is, its outward visual characteristics, not that it simply is included in the performance.

*Appears* – Something is visible and in view of the judges during the team's performance.

*Artistic materials* – Any media that are typically used in art forms, such as oils, acrylics, pencil, clay, watercolors, canvas, paper, wood, etc.

*Artistic Quality* – The distinctive characteristics, style, and effectiveness of the appearance of the visual attributes.

**Backdrop** – Cloth, cardboard, large sheet of paper, etc. showing some type of scene or design, usually made with paint or other media, that hangs in the background of a stage set.

**Boundaries/boundary lines** – Boundary lines are considered on a vertical plane. Contact with the tape that marks the boundary line is not considered out-of-bounds unless stated otherwise in the problem; however, the team may not cover boundary lines in a way that obstructs the judges' view. An item is considered **out-of-bounds** if the outside plane of the tape marking the boundary line is crossed at any height unless the problem states otherwise. If a problem states that something must be **within the boundaries**, every part of that item, whether it is touching the floor or not, must be completely within the boundary lines. This includes attachments such as wires, decorations, any team members riding on it, operating systems, etc.

**Breaking the plane** – Going beyond, but staying within the end points of, the imaginary vertical plane, for example, a boundary, or a start or finish line.

Character – Unless the problem states otherwise, characters do not need to be portrayed by team members. However, characters must be animated. That is, they must demonstrate one or more human characteristics. If a problem requires one or more specific characters, various team members may play the required characters. A required character must remain the same character throughout the presentation, but may change in appearance. E.g., Superman was originally a comic book character. Although he has since been portrayed as a cartoon character or by different actors, he has retained the characteristics that make him Superman.

*Characteristic* – A distinguishing feature of a character or thing.

**Commercially produced** – Pre-manufactured and not team-created. A commercially produced part could be a part from a larger item, such as the handlebars of a bicycle or a wheel from a toy truck. It could also be an item that stands on its own such as a nail, a baseball bat, picture frame, etc. Even though the parts of a team-made item are not original, when combined, the parts could form something highly original.

*Completely (entirely) within an area* – Nothing may touch or extend beyond the perimeter of the defined area. For example, a limitation that states that an object must be completely inside of a taped

4' x 4' area means that no part of that object may extend beyond the tape that forms the area. When an object is required to be completely within an area it is the same as it being enclosed by imaginary walls. This is rarely the case in spontaneous problems.

*Creativity of overall engineering* – Overall approach to the components including materials that make up a solution; the arrangement, assembly, and unique use of the materials.

*Effectiveness of performance* – Overall approach to the performance; anything not specifically scored in Long-Term or Style but adds to the performance such as transitions and timing, mood, elaborations, added enhancements, use of special effects/technology, etc.

**Functional engineering** – The mechanics applied to making something operate; the ability of a component to perform the function it is supposed to perform.

Human Power – Direct: manipulating the intended object by hand so it functions without any other mechanism; for example: throwing, kicking, blowing, twisting, or turning the object to be moved/manipulated. For example, tossing a ball into a container. Indirect: applying human power to something that directly manipulates the object that in turn moves/is manipulated; for example, hitting a ball with a golf club so it goes into a container. If human power is used to help cause a series of actions to take place in order to make something function that is considered mechanical and not human power; for example, turning a crank that winds a coil that releases an object is considered mechanically powered. Also, turning a crank by hand that is geared to pull back a device similar to a catapult and then releasing it so it moves a ball into a container is considered mechanically powered. This is allowed as long as human energy is not prohibited and the problem does not have different definition.

*Incidental contact or touching* – Unless the problem states otherwise, touching without gaining an advantage. It would have no penalty unless the incidental touching is repeated after a judges warning, or it is intentional.

*Inside an area* – Touching the floor only within the perimeter of a defined area including the material used to create the area. For example, a limitation that states that an object must be inside a taped 4' x 4' area means that object must touch the floor only within the area including the tape. It may extend beyond the imaginary vertical plane of the perimeter of that area but it may not touch the floor or anything resting on the floor outside of that area. This is often the case in spontaneous problems.

*Modified* – To alter or change something in order for it to help solve a problem.

*One or more team members* – If something is required to be operated, driven, or portrayed by one or more team members, this may be more than one member at a time, or it may be one member at a time. In either case, the team members may change; they do not have to be the same individuals throughout the entire performance.

**Portray** – To represent something or to act out a specific role.

**Prop** – An object held or used by a character in the performance. Props do not include items that are picked up only as part of a team's setup or to change the scene. Hand props are held by a character in the performance and larger stage props, such as a ladder or chair, are used by a character in the performance. For example, if a character answers a telephone and sits in a chair, the telephone and chair are props. A prop may also be a part of a costume. For example, if a character

walks on stage holding a sword and uses it as part of the performance, the sword is a prop as well as part of that costume. Props do not include required vehicles, structures, devices, etc. that only operate and/or perform a function for required score.

**Self-contained** – every aspect of a required component is independent of anything external. For example, if a self-contained item must travel, all parts of the item will travel – unless AC power is allowed. If a team uses AC power, the cord providing the energy is allowed to remain plugged in and does not need to move as part of the solution. The cord does not count towards score.

**Set up** – The time after judges say "Team Begin" that the team uses to set up props. It counts toward the 8-minute time limit. Teams can simultaneously perform while setting up props.

**Song** – music with lyrics. The music can be produced in any manner unless the problem states otherwise.

**Stage set** – All immoveable elements on the performance site. The team sign may be part of the stage set, but ONLY if it is not scored separately as a style element. Anything picked up and used by a character during the performance is considered a prop, not part of the stage set.

**Touch/touching** – If a problem states that the team may not touch something, this means making contact with the item with the hand or another body part, whether covered or uncovered. For example, holding a ball in a gloved hand is still considered touching the ball. Or, if the team is not allowed to touch the floor in a certain area, a team member may not step onto a piece of paper on the floor in that area.

In spontaneous, a team may be required to use items to complete tasks. For example, it might have a broom, a stick, and a fishing pole to move a ball into a container without touching the ball. Because it is required to use the items to move the ball, the team may touch those items, which in turn touch the ball, and this is not considered touching the ball.

*Working within an area* – a team member must be touching entirely within the boundary, but is allowed to break the plane without touching the competition site beyond that area.

## **Quick Guide to Resources**

**Application for membership** — odysseyofthemind.com, *Register today, Forms* 

**Association info** — The State/Country Website odysseyofthemind.com, *Local contacts* 

**Books of practice problems** — odysseyofthemind.com, *Merchandise* 

Clarification for a Long-Term problem — odysseyofthemind.com, Clarifications

Copy of all general clarifications — odysseyofthemind.com, Clarifications

General Rules for all teams — Odyssey of the Mind Program Guide

Cost Form — Program Guide Appendix OR Odysseyofthemind.com, Forms

Outside Assistance Form — Program Guide Appendix OR odysseyofthemind.com, Forms

**Program info** — odysseyofthemind.com, *Learn more* 

Style Form — Program Guide Appendix OR odysseyofthemind.com, Forms

Tournament registration info for your local competition — Your Regional or Association Director

**Tournament site info** — Your Regional or Association Director

**World Finals** — odysseyofthemind.com, *World Finals* (Info. added on an ongoing basis.)

# Appendix

The following pages contain the forms necessary to enter official competitions and spontaneous problems to use in practice sessions.

- Style Form
- Cost Form
- Outside Assistance Form
- Verbal Spontaneous Problem: Keep it Going
- Verbal Spontaneous Problem: Animal Assistance
- > Verbal/Hands-On Spontaneous Problem: Comb Improv
- > Hands-On Spontaneous Problem: Wrap it Up

## **Style Form**

Team members must complete this form. Adults may help fill it out for Division I team members only. **A minimum of four copies is required for each competition.** These must be presented to the Staging Area Judge.

PLEASE PRINT. \*Note that no element scored in the Long-Term problem may be selected.

Long-Term Problem				
Judge(s)				
Style Category (Team fills in #1 to #4)		<b>Possible Points</b>		
1.		1 to 10	1	
2.		1 to 10	2	
3.		1 to 10	3	
4.		1 to 10	4	
5. Overall effect of the the performance	four Style elements in	1 to 10	5	

Briefly tell how the four Style elements combine to enhance the long-term problem solution. Please print or type and use only the space below.

TOTAL STYLE SCORE =	
(Maximum possible = 50 points)	

NOTE: This form may be photocopied or scanned into a computer, but the information may not be altered in any way.

## **Cost Form**

Team members must complete this form and list all items used in the presentations of their problem solution, including those exempt from cost and assigned a value. Adults may help fill it out for Division I team members only. Do not include sales tax.

Long-Term Problem		Division		
Membership Name		Membership #		
City	State/Prov	Country		
Judge(s)				
Name of Item (e.g. wood, fabric, etc.)		ed For props, all areas etc.)	Value (used value)	
1	1	1.		
2	2	2.		
3	3	3.		
4	4			
5	5	5.		
6	6			
7	7	7.		
8	8			
9	9			
10	10	10.		
11	11			
12	12			
13	13			
14	14	14.		
15	15	15.		
16	16	16.		
17	17			
18	18			
19	19			
20	20			

TOTAL VALUE OF MATERIALS USED = \_\_\_\_\_

## **Outside Assistance Form**

Long-Term Problem  Membership Name				
We understand that i long-term problem so		anyone other than the team m	embers to design, build or present the	
We understand that as member.	ny team member who wa	s ever on our team must remain	n on our roster and will count as a team	
know that these instru	ictions may not be specifi	ic to the long-term problem sol	ction or in performance techniques, but ution. By signing below, we testify that exceptions, we have listed those.	
<b>NONE</b> if no assistance		ease list names of former team	<b>problem solution</b> if you had any. State members no longer on your team (if the	
Coach # 1				
Coach # 2		<del></del>		
Coach # 3				
Team Member		Team Member	·	
Birthday:	Grade	Birthday:	Grade	
Team Member		Team Member		
Birthday:	Grade	Birthday:	Grade	
Team Member		Team Member	·	
	Grade		Grade	
Team Member				
	Grade			

**Note:** This form may be photocopied or scanned into a computer, but it may not be altered in any way.

## Verbal Spontaneous Problem: Keep it Going

- **A.** When the team members enter the room, tell them this is a verbal problem.
- **B. JUDGE READS TO TEAMS:** (Do not read material in parentheses.)
  - (1) You have 2 minutes to think and 5 minutes to respond. You may ask the judges questions, however, time will continue. You may not talk to each other during response time.
  - (2) You will receive 1 point for each common response and 5 points for each creative response. This will be a subjective opinion of the judges, and the judges' decision is final.
  - (3) Each of you has 7 response cards. You may respond in any order. Before you give a response, you must hand one of your cards to the judge. You may not share your cards.
  - (4) Speak loudly and clearly. Once time begins, it will not be stopped, even if the judge hasn't heard your answer and asks you to repeat your response.
  - (5) Your problem is to name something that never stops and tell why. For example, you might say, "A river because it's always running."
  - (6) Competition is over when time ends or when you have used all of your cards.

(Repeat items in boldface. Begin by saying, "I repeat.")

#### **C. FOR JUDGES ONLY:**

- 1. Before time begins, give each team member a set of 7 cards. Each set should be distinguishable from the others in color, markings, etc.
- 2. Before a team member gives a response, collect one response card from that person. Team members may respond in any order; however, they may not share their response cards.
- 3. Give the team exactly 2 minutes to think and 5 minutes to respond. Timing is critical. Team members responding as time ends may finish and be scored.
- 4. Score 1 point for each common response and 5 points for each creative response.

#### 5. Examples of Common Responses:

Facts: "The earth's rotation so we have day and night"; "Taxes because the country always needs money": "A river because it's always running": "My heartbeat because it's keeping me alive"; "Energy because it's always moving"; "Waves because of the Earth's movement."

Things that only seem as if they will never end: "Phone conversations of teenagers because they think minutes are free"; "My brother's crying because he knows he'll get what he wants;" "Laughter at practice because our team is full of comedians."

#### 6. Examples of Creative Responses:

Plays on words and sayings: "Tomorrow because it never comes"; "Cash because it's currency"; "Reality TV because life goes on"; "A diamond's beauty because diamonds are forever"; "Love because it makes the world go 'round"; "Time because it keeps on passing."

Facts of life: "Teachers giving homework because students can never be too smart;" "Creative ideas because we're in Odyssey of the Mind;" "My nerves at spontaneous because I have to think fast."

Miscellaneous/unexpected: "A circle because it has no end." "Geometry class"; "Professional base-ball games"; "My Dad's car at stop signs because he dreams of being a NASCAR driver."

## Verbal Spontaneous Problem: Animal Assistance

- **A.** When the team members enter the room, tell them this is a verbal problem.
- **B. JUDGE READS TO TEAMS:** (Do not read material in parentheses.)
  - (1) You have 2 minutes to think and 5 minutes to respond. You may ask the judges questions, however, time will continue. You may not talk to each other during response time.
  - (2) You will receive 1 point for each common response and 5 points for each creative response. This will be a subjective opinion of the judges, and the judges' decision is final.
  - (3) Each of you has 7 response cards. You may respond in any order. Before you give a response, you must hand one of your cards to the judge. You may not share your cards.
  - (4) Speak loudly and clearly. Once time begins, it will not be stopped, even if the judge hasn't heard your answer and asks you to repeat your response.
  - (5) Your problem is to name an animal and a task that you could use that animal to do. For example, you might say, "Use a giraffe to knock apples out of a tree."
  - (6) Competition is over when time ends or when you have used all of your cards.

(Repeat items in boldface. Begin by saying, "I repeat.")

#### C. FOR JUDGES ONLY:

- 1. Before time begins, give each team member a set of 7 cards. Each set should be distinguishable from the others in color, markings, etc.
- 2. Before a team member gives a response, collect one response card from that person. Team members may respond in any order; however, they may not share their response cards.
- 3. Give the team exactly 2 minutes to think and 5 minutes to respond. Timing is critical. Team members responding as time ends may finish and be scored.
- 4. Score 1 point for each common response and 5 points for each creative response.

#### 5. Examples of Common Responses:

Obvious match between task and animal: Use a rooster to wake up my little brother; Have my dog bring in the newspaper; Use a giraffe to knock apples out of a tree; Use a horse to travel.

*Not really a task:* Sit on a tortoise; Fly on an eagle; Use a spider to make scarves; Surf on a hippo; Use a porcupine as a pillow; Use a chicken to peck at a tree.

Little relationship between task and animal: Use a snake as a baseball bat; Use a cat as a footstool; Rake leaves with an ostrich; Make a chicken do my chores.

#### 6. Examples of Creative Responses:

Appropriate task based on an animal's reputation: Use my parrot to answer my phone; Use a mouse to keep my mom out of my room; Use a chicken to serve me eggs.

Animal Puns: Use "moose" to style my hair; Use a "bat" to hit home runs; Use a "shark" to handle my lawsuit; Have a mosquito "bug" my friends; Use a "mole" to spy on my friends; Use a "mouse" to play video games on my computer; Have an "ant" take care of my cousins; Use a "rattle" snake to entertain my baby brother; Use a snake to unclog the drain.

Humans as animals: Score this as creative the first time. Score any others common, unless the task is highly unusual.

## Verbal/Hands-On Spontaneous Problem: Comb Improv

**A.** When the team members enter the room, tell them this is a verbal/hands-on problem.

#### **B. JUDGE READS TO TEAM:** (Do not read material in parentheses.)

- (1) You have 1 minute to think and 2 minutes to respond. You may ask the judges questions; however, time will continue. You may not talk to each other at any time.
- (2) You will receive 1 point for each common response and 3 points for each creative response. This will be a subjective opinion of the judges, and the judges' decisions are final.
- (3) Your team is to take turns in sequence. You may not skip your turn, or repeat, or pass.
- (4) There is an object in front of you. Your problem is to pick up the object and say something about how the object could be used, or improvise with it. If you improvise with it, you are to show your improvisation and say what it is.
- (5) When you finish responding, you will place the object on the table, the next team member will pick it up, give a response, and so on.

(Repeat items in boldface. Begin by saying, "I repeat.")

#### C. FOR JUDGES ONLY:

- 1. Place a standard black pocket comb on the table before the team enters the room. Have extras on-hand in case of damage. Do not allow the team to alter or damage the comb.
- 2. Be sure to give exactly 1 minute to think and 2 minutes to respond. Timing is critical. Students responding as time ends may finish and be scored.
- 3. Score 1 point for each common response and 3 points for each creative response.

#### 4. Examples of Common Responses:

Standard uses for a comb: Comb your hair, a doll's hair, a pet's hair, etc.; Use to give a haircut, to tame the frizzies.

Usual nonstandard uses: Use to tear open a bread package, to write a name in the sand, to scratch an itch.

Miscellaneous uses: Use to draw in the dirt or mud; Hold it under your nose and say, "A moustache"; Hold it under your chin and say, "A beard"; Hold it vertically on edge and say, "Number 1" (or the letter "I").

#### 5. Examples of Creative Responses:

Humorous responses: Hold it under your nose and say, "Groucho Marx" (or Charlie Chaplin, or another famous person with a moustache); Hold it vertically in front of your ear and say, "Elvis" or "Sideburns"; Look through it at someone and ask, "How long have you been in jail?"

*Unusual uses:* Sort papers in between the teeth; Use it as a fingernail cleaner; Make it a gate for your pet bug; Use as a strainer; Run your finger across the teeth and say, "A musical instrument"; Use to remove footprints in the sand; Use the top edge as a guide to draw a line; Dip it in paint and create art; Diving board for a mouse; Mouthpiece; Tongue depressor; Hit it on table and say, "Take three" (as if directing a film); Use it to shoot pebbles (as a catapult).

*Miscellaneous:* Hold it horizontally and say, "A dash"; Wave it back and forth and say, "Lead an orchestra"; Melt the plastic to make another plastic product; Break off the teeth and use them to make letters, as toothpicks, etc.; Use it as a lice trap; Balance it on a finger and say, "A seesaw" or, "A scale"; Talk (or sing) into it and say, "A microphone."

## Hands-On Spontaneous Problem: Wrap It Up

- **A.** When the team members enter the room, tell them this is a hands-on problem.
- **B. JUDGE READS TO TEAMS:** (Do not read material in parentheses.)
  - (1) You have 7 minutes to solve the problem. The judge will warn you when 2 minutes remain and when 1 minute remains. You may ask questions and talk to each other at any time.
  - (2) There is tape, paper and two scissors on the table.
  - (3) There are various items on the table. Each item has a number on it.
  - (4) Your problem is to wrap as many of the numbered items as possible with the paper.
  - (5) An item is considered wrapped if you cannot see any part of it.
  - (6) If the number on the item is red, you may not alter the item.
  - (7) You will be scored as follows:
    - a. Each item that is wrapped will receive points equal to the number marked on it.
    - b. You will receive 3 points for each sheet of paper that you do not use.
    - c. You will receive 1 to 15 points for how well your team works together.


(Repeat items in boldface. Begin by saying, "I repeat.")

#### C. FOR JUDGES ONLY:

1. Mark a set of the following items with the corresponding numbers:

1 3½" computer disk (3 in red)
2 pieces cardboard, approximately 6" x 6" (4)
4 unsharpened pencils (1)
2 tall, sturdy plastic cups (6 in red)
1 golf ball (6)
2 golf balls (2)
2 pieces cardboard, approximately 6" x 6" (4)
1 smalls (4 in red)
1 small frying pan (10 in red)
1 small wastebasket (3 in red)
1 wooden ladle (7 in red)

- 2. Before the team enters the room place the items, the tape, two scissors, and seven sheets of  $8^{1}/2^{11}$  x 11" paper on a table.
- 3. Make sure the team has enough tape to complete the problem.
- 4. Be sure to give 7 minutes to solve the problem. Remember to warn the team when 2 minutes remain and again when 1 minute remains.
- 5. The team may place items inside of each other and then wrap them with the paper. The score for the wastebasket is relatively low because other items may be easily placed inside it. If the team asks if it may place items inside each other say that this is allowed; however, do not tell them unless they ask.
- 6. The team may create a paper tent(s) to conceal an item(s). In other words, the paper may rest on the table to conceal an item(s). The paper would not have to be between the item and the table. If the team asks if it may do this say that it is allowed; however, do not tell them unless they ask.
- 7. A sheet of paper may receive score for not being used only if it is not cut in any way. Do not give teams additional pieces of paper for any reason.



"The human mind stretched to a new idea never goes back to its original dimensions."

## OotM<sup>™</sup>



www.odyssey of the mind.com